

Poppet Valves

1750 Series





Contents

Section	Page
Introduction	3
1750 Series Poppet Valve	
Pilot operated	4
¹ / ₄ " to ¹ / ₂ " Pilot operated	5
³ /4" to 2" Pilot operated	6
3" Pilot operated	7
¹ /4" to ¹ /2" Pilot solenoid operated	8
³ /4" to 3" Pilot solenoid operated	10
Solenoid operators for use with pilot solenoid poppet valves	12
Pilot solenoid operated solenoid specifications	13
Plunger or roller lever operated	14
3/2 Plunger operated spring-return	15





Poppet Valves

Rotork is the global market leader in valve automation and flow control. Our products and services are helping organisations around the world to improve efficiency, assure safety and protect the environment.

We strive always for technical excellence, innovation and the highest quality standards in everything we do. As a result, our people and products remain at the forefront of flow control technology.

Uncompromising reliability is a feature of our entire product range, from our flagship electric actuator range through to our pneumatic, hydraulic and electro-hydraulic actuators, as well as instruments, gearboxes and valve accessories.

Rotork is committed to providing first class support to each client throughout the whole life of their plant, from initial site surveys to installation, maintenance, audits and repair. From our network of national and international offices, our engineers work around the clock to maintain our position of trust.

Rotork. Keeping the world flowing.

Introduction

A range of 3/2 pilot operated poppet valves in stainless steel 316L for use on gases. Specifically designed for harsh environments, designed for actuator control.

Rotork Midlands' 1750 series is available in 1/4" to 3" NPT port sizes. 316L construction makes this valve range ideal for severe service / hazardous environments.

3/2 function for cylinder or actuator control incorporating:

- Low power consumption
- Low temperature options
- High flow rates
- Relevant industry approvals including SIL
- Sweet (natural) and sour gases as well as low pressure hydraulic, mineral or water
- Hazardous protection concepts















1750 Series Poppet Valve - Pilot operated

A range of 3/2 pilot operated poppet valves in stainless steel 316L for use on gases.

Features and Benefits

- Specifically designed for severe environments
- 316L stainless steel construction
- Designed for actuator control
- Large flow paths (up to 110 Cv)
- NACE capability option available

Media & Ambient Temperature Range

- $^{1}/_{4}$ " to $1^{1}/_{2}$ " -20 to +180 °C (-4 to +356 °F)
- 2 & 3" -20 to + 80 °C (-4 to +176 °F)
- Low temperature version (all sizes up to and including 2") -50 to +80 °C (-58 to +176 °F)

Note: When product is ordered as /ATEX ambient temperature is limited to +40 °C (104 °F) Ex II2Gc T6.

Working Pressure

- Up to 12 bar (174 psi) maximum inlet pressure
- Minimum pilot pressure valve size dependent.

Ports NPT (BSP option available)

- 1/4" to 3" NPT
- Pilot ports 1/8" or 1/4" (valve size dependent)



Operating Media

- Gases filtered lubricated or non lubricated air, inert gas, sweet (natural) and sour gases
- Liquids low pressure hydraulic, mineral oil or water (please consult factory)

NOTE: To prevent freezing of the condensate within the product, the media dew point must be at least 10 °C below the lowest ambient temperature the product will be exposed to.

Construction Materials

- Body & trim: 316L stainless steel
- Springs: 316 stainless steel
- Seals: 1/4" to 1/2" fluoroelastomer (standard option)
 - 3/4" to 3" nitrile (standard option)
 - ¹/₄" to 3 " EPDM¹ (low temperature version)
- The use of lubrication upstream of the product is not recommended for low temperature applications.

Drawings and 3D models for all valves and solenoid options available on request

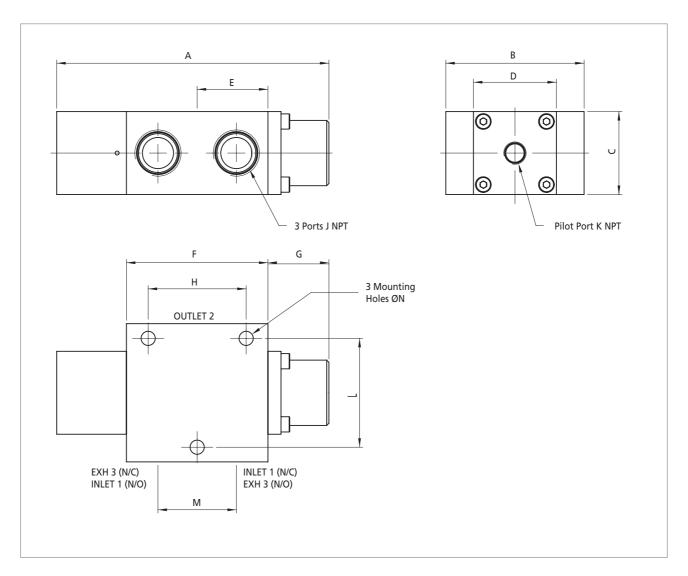
Size	Mass (kg)	Max. Flow L/Min	Max. Flow SCFM	Min. Pilot Pressure	Cv
1/4"	0.65	1216	43	4.0 bar	1.2
3/8"	0.9	1809	64	4.0 bar	1.8
1/2"	1.5	3518	124	4.0 bar	3.5
3/4"	5	8041	284	4.0 bar	8
1"	5	12866	454	4.0 bar	13
11/4"	11	17650	624	4.0 bar	18
11/2"	11	22767	804	4.0 bar	22
2"	18.7	50861	1797	4.0 bar	50

Maximum flow at 6 bar, with 1 bar differential Minimum pilot pressure at 6.3 bar body pressure

Certification Options Available

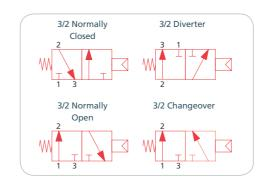
← ATEX []

1750 Series Poppet Valve - 1/4" to 1/2" Pilot operated

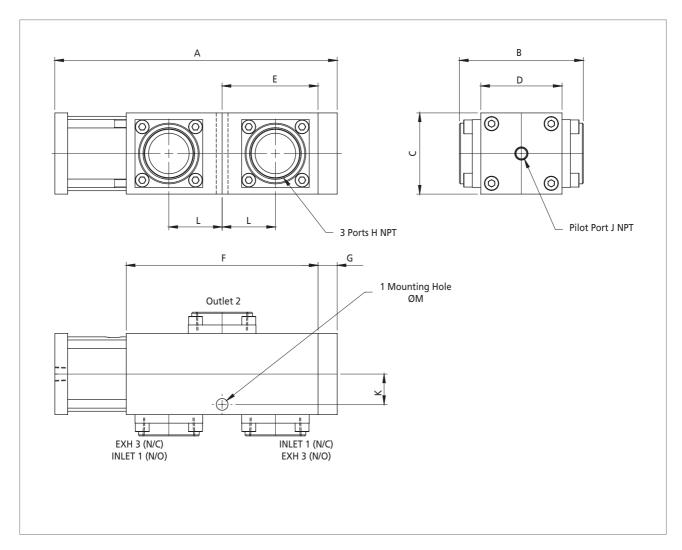


Dimensions (mm)

Size	Α	В	С	D	Е	F	G	Н	J	K	L	M	N
1/4"	92	44.5	32	32	27	54	10	26	1/4"	1/8"	35	28	5.5
3/8"	92	51	32	32	27	54	10	38	3/8"	1/8"	40	28	6.5
1/2"	125	63.5	38	38	32.5	65	28	45	1/2"	1/8"	50	36	6.5



1750 Series Poppet Valve - 3/4" to 2" Pilot operated

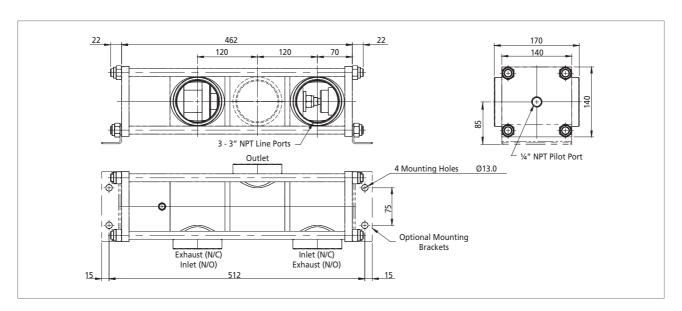


Dimensions (mm)

Size	Α	В	С	D	Е	F	G	Н	J	К	L	М
3/4"	202	96	63.5	63.5	53	106	22	3/4"	1/4"	23	30	11
1"	202	96	63.5	63.5	63	126	22	1"	1/4"	23	35	11
11/4"	265	116	76	76	90	180	18	11/4"	1/4"	28.5	50	11
11/2"	265	116	76	76	90	180	18	11/2"	1/4"	28.5	50	11
2"	339	140	102	102	120	240	13	2"	1/4"	38	62	13



1750 Series Poppet Valve - 3" Pilot operated



Dimensions (mm)

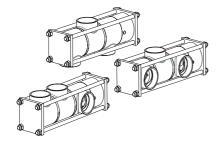
Drawings and 3D models for all valves and solenoid options available on request

Size	Mass (kg)	Max. Flow L/Min	Max. Flow SCFM	Min. Pilot Pressure	Cv
3"	30	111894	3954	See below	110 (90 offset ports)

Low temperature version not available in 3".

If alternative port positions are required consult factory. See examples below.

Alternative Port Positions



Pilot Pressures for 3" Poppet Valve

Line Pressure (bar)	Pilot Pressure (bar)	Line Pressure (bar)	Pilot Pressure (bar)
1	2	7	5
2	2.4	8	5.6
3	3.2	9	6.2
4	3.4	10	6.6
5	3.6	11	7.2
6	4.2	12	7.6



Coding Chart

9	Size	Ports ¹	Positions	Туре	Function	Operator L/H	Operator R/H		ody/Seal Material	Style	Port Ty	pe	Port Style	Аррі	roval	Ар	proval
2	1/4"	3	2	5 N/C &	M Mono	2 Spring	1 Air		Stainless	С	1 B	SSP	_D Body	/ATEX ³	® II 2G c T6	/NACE	NACE
3	3/8"			N/O	Stable	_ 559		E ²	Steel / Low		2 N	IPT	B Ported		w/o		w/o
4	1/2"								Temp			L			option		option
6	3/4"								Stainless								
8	1"							S	Steel / Nitrile								
5	11/4"								Mitrile								
7	11/2"								Stainless								
9	2"							V	Steel /								
С	3"								FKM								
	•	3	2	5	М	2	1	-	•	С	•		В	(•		•

 $^{^1}$ Alternative port positions available for 3" option - consult Rotork Midland 2 Low temperature option not available in 3" 3 ATEX Directive 2014/34/EU (Non-electrical Atex)

1750 Series Poppet Valve - 1/4" to 1/2" Pilot solenoid operated

A range of 3/2 pilot solenoid operated poppet valves in stainless steel 316L for use on gases.

Features and Benefits

- Specifically designed for severe environments
- 316L stainless steel construction
- Designed for actuator control
- Large flow paths (up to 110 Cv)
- NACE capability option available

Media & Ambient Temperature Range

Please refer to solenoid selection chart on page 13.

Working Pressure

- Up to 12 bar (174 psi) maximum inlet pressure
- Minimum pilot pressure valve size dependent

Ports NPT (BSP option available)

- 1/4" to 1/2" NPT
- Pilot ports 1/8"

Operating Media

- Gases filtered lubricated or non-lubricated air, inert gas, sweet (natural) and sour gases - NACE
- Liquids low pressure hydraulic, mineral oil or water (please consult factory)

NOTE: To prevent freezing of the condensate within the product, the media dew point must be at least 10 °C below the lowest ambient temperature the product will be exposed to.



Construction Materials

- Body & trim: 316L stainless steel
- Springs: 316 stainless steel
- Seals: 1/4" to 1/2" fluoroelastomer EPDM¹ (low temperature version)
- 1/4", 3/8" and 1/2" pilot solenoid poppet valves have internal feed to solenoid, therefore can only be used 3/2 normally closed, if normally open or separate pilot supply is required please consult factory
- The use of lubrication upstream of the product is not recommended for low temperature applications.

Drawings and 3D models for all valves and solenoid options available on request

Size	Mass (kg)	Max.Flow L/Min	Max.Flow SCFM	Operating Pressure	Cv
1/4"	0.65 +solenoid	1216	43	3 to 12 bar	1.2
3/8"	0.9 +solenoid	1809	64	3 to 12 bar	1.8
1/2"	1.5 +solenoid	4020	142	3 to 12 bar	3.5

Maximum Flow at 6 bar, with 1 bar differential Minimum Pilot Pressure at 6.3 bar body pressure

Internal Feed to Solenoid 3/2 N/C

Certification Options Available





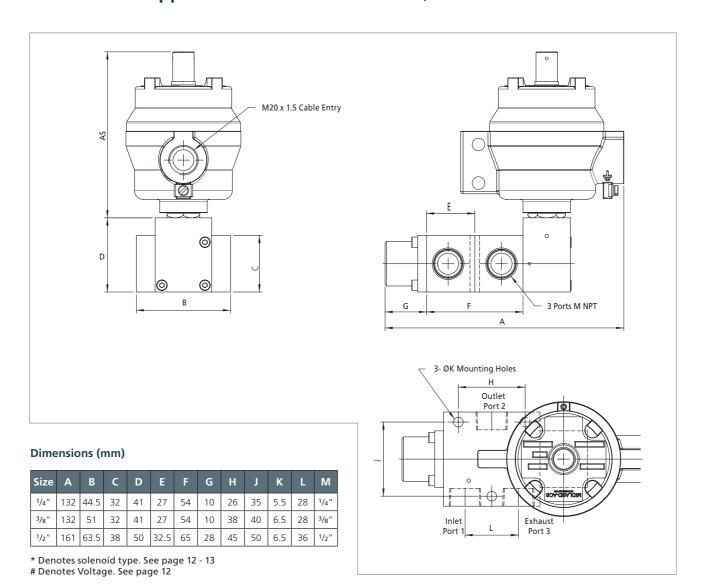








1750 Series Poppet Valve - 1/4" to 1/2" Pilot solenoid operated



Coding Chart

Size	Ports ¹	Positions	Туре	Function	Operator L/H	Operator R/H	Body/Seal Material	Style	Port Type	Port Style	Solenoid Type ¹	Voltage	Approval ⁴	Approval
2 1/4" 3 3/8" 4 1/2"	3	2	3 N/C 4 N/O 53 N/C N/O	M Mono Stable		3 Solenoid 4 Solenoid 5 Solenoid 5 Supply	E /Low Temp	С	1 BSP 2 NPT	B Body Ported	K Exd IIC T6 7 Exd IIC T4 CL Nema 7 & 9 P Exe me II T4/T5 T2 Eex ia IIC T6 4 Non-Haz	D 24 VDC F 48 VDC M 110 VAC 50/60Hz	w/o option	/NACE NACE w/o option
•	3	2	•	М	2	•	•	С	•	В	•	•	•	•

¹ For solenoid details see page 13
2 'T' type solenoid only available in 28 VDC (Y)
3 When selecting Type 'S' (NC, NO) the R/H Operator must be '4' - Solenoid Separate Supply
4 ATEX Directive 2014/34/EU (Non-electrical Atex)
NOTE: The combination of the valve and the coil will determine maximum ambient i.e. always the lower of the two.

1750 Series Poppet Valve - 3/4" to 3" Pilot solenoid operated

A range of 3/2 pilot solenoid operated poppet valves in stainless steel for use on gases.

Features and Benefits

- Specifically designed for severe environments
- 316L stainless steel construction
- Designed for actuator control
- Large flow paths (up to 110 Cv)
- NACE capability option available

Media & Ambient Temperature Range

Please refer to solenoid selection chart on page 13.

Working Pressure

- Up to 12 bar (174 psi) maximum inlet pressure
- Minimum pilot pressure via solenoid supply port (valve size dependent - see chart)

Ports NPT (BSP option available)

- 3/4" to 3" NPT
- Pilot Ports 1/8" or 1/4" (valve size dependent)

Operating Media

- Gases filtered lubricated or non-lubricated air, inert gas, sweet (natural) and sour gases - NACE
- Liquids low pressure hydraulic, mineral oil or water (please consult factory)

NOTE: To prevent freezing of the condensate within the product, the media dew point must be at least 10 °C below the lowest ambient temperature the product will be exposed to.

K-TYPE solenoid shown see solenoid specification chart



Construction Materials

- Body and trim: 316L stainless steel
- Springs: 316 stainless steel
- Seals: 3/4" to 3" Nitrile EPDM¹ (low temperature version)
- The use of lubrication upstream of the product is not recommended for low temperature applications.

Drawings and 3D models for all valves and solenoid options available on request

Size	Mass (kg)	Max.Flow L/Min	Max.Flow SCFM	Minimum Solenoid Supply Pressure	Cv
3/4"	5 +solenoid	8041	284	4 bar	8
1"	5 +solenoid	12866	454	4 bar	13
11/4"	11 +solenoid	17650	624	4 bar	18
11/2"	11 +solenoid	22379	791	4 bar	22
2"	18.7 +solenoid	50869	1798	4 bar	50
3"	30 +solenoid	111895	3955	See table on page 7	110

Maximum Flow at 6 bar, with 1 bar differential

Separate Supply to solenoid 3/2 Normally 3/2 Diverter Closed 3/2 Normally 3/2 Changeover

Certification Options Available





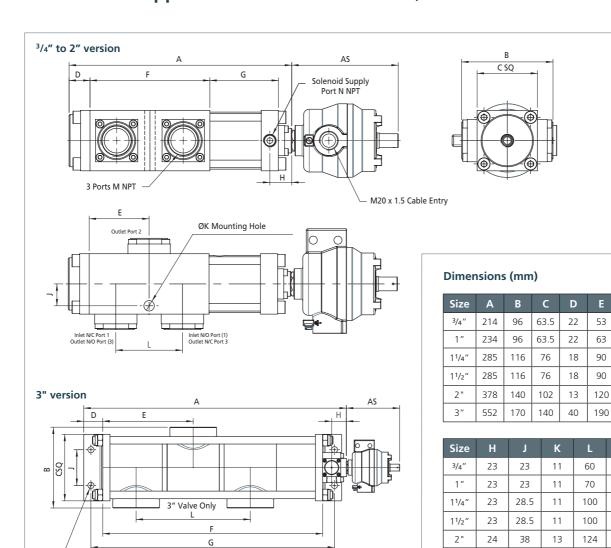








1750 Series Poppet Valve - 3/4" to 3" Pilot solenoid operated



If alternative port positions are required consult

13

75

3"

31

Coding Chart

4- ØK Mounting Holes

:	Size	Ports	Positions	Тур	pe	Fun	ction		erator L/H	Operat			dy/Seal aterial	Styl	e	Port '	Туре		Port Style		lenoid Type¹	٧	oltage	Арр	roval³	Арр	oroval
6	3/4"	3	2	5 N	/C &	M	Mono	2	Spring	Soler			Stainless Steel	С		1	BSP	В	Body	К	Exd IIC T6		12 VDC	/ATEX	II 2G c T6	/NACE	NACE
5	11/4"			Щ.			Tubic	Ш	\Box	4 Sepai Sup		Е	/ Low Temp			2	NPT		Ported	7	Exd IIC T4	D F	24 VDC 48 VDC		w/o option		w/o option
7	1 ¹ / ₂ "											c	Stainless Steel /							CL	Nema 7 & 9	М	110 VAC 50/60Hz				
C	3"											3	Nitrile							Р	Eex me II T4/T5	S	220 VAC 50Hz				
												V	Stainless Steel / FKM							T ²	Eex ia IIC T6 Non- Haz	Υ	28 VDC				
	•	3	2	5	5	ı	VI		2	4			•	С		•	,		В		•		•		•		•

72

72

73

73

512

1/4"

1/4" 1/4"

1/4"

1/4"

1/2"

106

126

180

462

М

3/4"

11/4"

11/2"

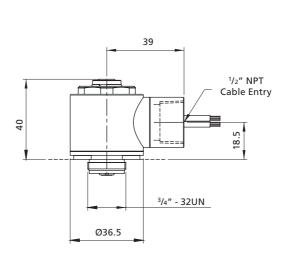
3"

240

For solenoid details see page 13
 'T' type solenoid only available in 28 VDC (Y)
 ATEX Directive 2014/34/EU (Non-electrical Atex)
 NOTE: The combination of the valve and the coil will determine maximum ambient i.e. always the lower of the two.

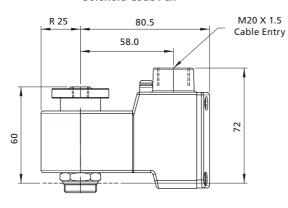
1750 Series Poppet Valve - Solenoid operators for use with pilot solenoid poppet valves

Solenoid Code K&7 077 M20 X 1.5 Cable Entry M20 X 1.0 58 52

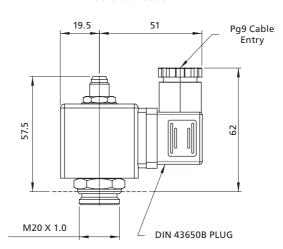


Solenoid Code CL

Solenoid Code P&T



Solenoid Code 4



Voltages

Code	Voltage
С	12 VDC
D	24 VDC
F	48 VDC
М	110 VAC 50/60 Hz
S	220 VAC 50 Hz
Υ	28 VDC

1750 Series Poppet Valve - Pilot solenoid operated

Solenoid specifications

Model Code	К	7	CL	Р	Т	4
Type of Protection	Exd IIC T6	Exd IIC T4	NEMA 7 & 9	Eex me II T4/T5	Eex ia IIC T6	Non-hazardous
Approved Area	Zones 1 and 2	Zones 1 and 2	Class I, Div 1, Group C & D. Class II, Div 1, Groups E, F, & G. Class II, Div 2, Groups C, D, E, F & G	Zones 1 and 2 Zones 0		None
Degree of Protection	IP67 (NEMA Equivalent: 6)	IP67 (NEMA Equivalent: 6)	NEMA 4 (IP55)	IP66 (NEMA Equivalent: 4X)	IP66 (NEMA Equivalent: 4X)	IP65 (NEMA Equivalent: 4)
Housing	316 Stainless Steel alt Aluminium Epoxy coated	316 Stainless Steel alt Aluminium Epoxy coated	Stainless Steel. Coil potted	Glass reinforced Polyamid (Stainless Steel conduit hub)	Glass reinforced Polyamid	Moulded plastic
Cable Entry	M20 x 1.5 (Optional ¹ / ₂ " NPT consult factory for code)	M20 x 1.5 (Optional ¹ / ₂ " NPT consult factory for code)	¹ /2" NPT or 24" flying lead	M20 x 1.5	M20 x 1.5	DIN plug
Power Consumption AC/DC	5W 22.4 VA (110 VAC) 23.4 VA (120 VAC)	5 W 22.4 VA (110 VAC) 23.4 VA (120 VAC)	1.8 W / 1.8 W	7.5 W (DC)	2.3 W (24 VDC)	9 W (DC) 9 W (Inrush 32 VA) (AC)
Maximum Admissable Surface Temp	85 °C (185 °F)	135 °C (275 °F)	160 °C (320 °F)	T4 135 °C (275 °F) T5 100 °C (212 °F)	85 °C (185 °F)	N/A
Maximum Ambient Temperature	40 °C (104 °F)	80 °C (176 °F)	40 °C (104 °F)	T4 75 °C (167 °F) T5 40 °C (104 °F)	65 °C (149 °F)	50 °C (122 °F)
Maximum Fluid Temperature	40 °C (104 °F)	80 °C (176 °F)	105 °C (221 °F)	T4 75 °C (167 °F) T5 40 °C (104 °F)	75 °C (167 °F)	75 °C (167 °F)
Maximum Working Pressure (Bar)	12	12	8.25	12	12	12
Solenoid Weight (kg)	1.62	1.62	0.29	0.63	0.53	0.20
Approved Standard	ATEX, CSA, UL, IECEX & EAC	ATEX, CSA, UL, IECEX & EAC	UL Listed / CSA Certified	ATEX, IECEX	ATEX, IECEX	

NOTES:

^{&#}x27;T' type solenoid only available with 28 VDC coil (Y).

1750 Series Poppet Valve - Plunger or roller lever operated

A range of 3/2 mechanically operated poppet valves for cylinder position detection in stainless steel 316L for use on gases.

Features and Benefits

- Specifically designed for severe environments
- 316L stainless steel construction
- Mechanically operated
- Limit switch for end of actuator stroke detection
- NACE capability option available

Media & Ambient Temperature Range

-20 to + 80 °C (-4 to +176 °F)

Note: When product is ordered as /ATEX ambient temperature is limited to +40 °C (104 °F) Ex II2Gc T6.

Working Pressure

Up to 12 bar (145 psi) maximum inlet pressure

Maximum Flow

402 I/min (14.2 SCFM)

 (at 6.0 bar with 1.0 bar differential)

Ports NPT (BSP option available)

• 1/8" NPT



Operating Media

- Gases filtered lubricated or non-lubricated air, inert gas, sweet (natural) and sour gases
- Liquids low pressure hydraulic, mineral oil or water (please consult factory)

NOTE: To prevent freezing of the condensate within the product, the media dew point must be at least 10 °C below the lowest ambient temperature the product will be exposed to.

Construction Materials

Body and trim: 316L stainless steel

• Springs: 316 stainless steel

Seals: Nitrile

Drawings and 3D models for all valves and solenoid options available on request

Size	Description	Mass (kg)	Operating Force		Cv
Size	Description		N	lbf	CV
1/8"	Plunger operated, spring-return, N/C	0.21	44	9.9	0.26
1/8"	Plunger operated, spring-return, N/O	0.22	80	18	0.26
1/8"	Lever roller operated, spring-return, N/C	0.28	20	4.5	0.26
1/8"	Lever roller operated, spring-return, N/O	0.29	36	8.1	0.26

1/8" Plunger
Operated Spring
Return N/C

2

1/8" Roller Lever
Operated Spring
Return N/C

2

1/8" Roller Lever
Operated Spring
Return N/C

2

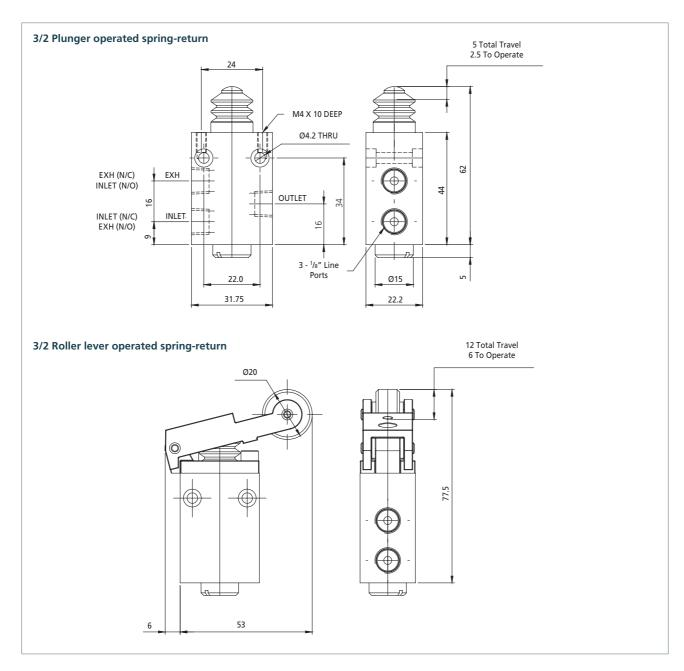
1/8" Roller Lever
Operated Spring
Return N/O

2

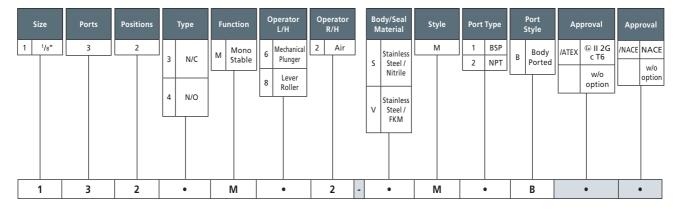
Certification options available



1750 Series Poppet Valve - 3/2 Plunger operated spring-return



Coding Chart Additional Options







Rotork Midland Ltd. Patrick Gregory Road Wolverhampton WV11 3DZ, UK

tel +44 (0)1902 305 678 email sales.midland@rotork.com Rotork is a corporate member of the Institute of Asset Management

