


Keeping the World Flowing for Future Generations

Subsea Valve Actuation



Product and Services Overview

With an actuator installed base dating back to 1992 operating at depths ranging from 30m to over 2,400m, Rotork is familiar with supplying subsea products to meet the stringent demands of subsea valve actuation. The installed base covers pressure compensated rack and pinion, scotch yoke and linear subsea actuator designs with ROV or diver operated facilities for both double-acting and spring-return applications.

Complementing our Rotork Fluid Systems subsea actuators is a range of subsea gearboxes, also with diver or ROV operable overrides. These are designed and engineered by the dedicated gearbox manufacturers within the Rotork Gears division. The engineering groups of Rotork Fluid Systems and Rotork Gears share databases, engineering knowledge and test facilities to provide a comprehensive subsea solution.

Our combined subsea product range encompasses designs for both retrievable and non-retrievable applications. For retrievable applications such as some SSIV requirements, the designs manufactured and supplied provide for interchangeability of the actuator with a gearbox. This is achieved using transition spools and quick release methods.

Typical RFS Subsea Actuator Applications

- FPSO (Floating Production Storage Offloading)
- Manifold Systems
- Tie-backs
- Ballast Systems
- Turrets
- CALM Buoys (Catenery Leg Mooring)
- ESD or riser valves
- PLET (Pipeline End Terminal)
- PLEM (Pipeline End Manifold)
- SSIV (Subsea Isolation Valve)
- HIPPS (High-Integrity Pipeline Protection System)





Actuator Range



GSH SCOTCH YOKE Torque to 1,300,000 Nm





WGS – WORM WHEEL Torque to 1,000,000 Nm

Gearbox Range



GSR - RACK AND PINION Torque to 5,600,000 Nm

GSR - LINEAR Thrust to 5,500,000 Nm (double-acting) Thrust to 400,000 Nm (spring-return)



DS – DIRECT GEAR Torque to 19,000 Nm

SGS – SPUR GEAR Torque to 44,000 Nm

BGS – BEVEL GEAR Torque to 50,000 Nm





Key Design Features

Rotork Fluid Systems' experience with subsea applications and product design extends to incorporate a variety of subsea controls items. The following is an extract of our designs, features, facilities and capabilities.

Design Options

- Actuator declutch system for operation of the actuator independent of the valve.
- Actuator and gearbox declutch system to provide interchangeability between similar pipeline valves.
- ROV and diver operated actuator manual override via an ISO 13628-8 torque tool receptacle.
- ROV torque tool operated override lock-out.
- Diver operated handwheel multiplier that inserts into the ISO receptacle for manual operation.
- Subsea gearbox for dedicated valve operation with ISO 13628-8 receptacle for ROV torque tool.
- Adjustable extensions to facilitate remote fixing of ISO receptacle.
- Remote ISO receptacle valve position indicators showing true actuator/gearbox position via local gearbox at the remote receptacle.
- Transition spool with end-of-stroke position stops, flushing facility, internal relief and stem cap protection.
- Double block & bleed control manifold.
- Position transducers and limit switch assemblies that allow fitting of subsea electrical connectors.
- Torque test equipment to confirm actuator and override performance.
- ISO 4406 Class 6 (NAS 6) flushing capabilities with fluid sampling device.
- Subsea & splashzone trims.



Position transducer assembly with electrical instrumentation connector.



Pressure compensation system.



Stainless steel drive extensions for remote location of ISO 13628-8 rotary torque tool receptacle.



Actuator declutch system.



Actuator trimmed for subsea & splashzone.

Manual Override Options

ISO 13628 is the standard for design and operation of subsea production systems. Class 1-4 is dependent upon the torque required to operate the actuator – the larger the actuator the larger ROV bucket required.

Rotork has a manual override tool suitable for diver use on smaller size actuators and gearboxes. It's designed to mate with an ISO 13628/API 17D receptacle.



Diver Operated Handwheel



Hand Operated Gearbox



Gearbox with ISO 13628/API 17D ROV torque tool receptacle

Exclusive Features

- Gearbox will back drive the whole assembly.
- Actuator can be removed for maintenance or repair.
- Valve end stops contained within the spool piece.

Benefits

- Full operation of the valve at all times.
- Financial savings (lifting vessels, divers and logistics).

Quality Assurance and Testing

Rotork Fluid Systems has engineered custom test systems to ensure proper operation and functionality of our products as well as assist in our research and product development efforts. Our subsea actuators have successfully completed ST-028 hyperbaric testing at simulated operating depths of 2,400 metres.

Approvals and Testing

- API 17D & 6A PR2 certified.
- ROV gearbox life tests.
- Hyperbaric tests in accordance with API 17D-307.3, API 17D-908.2c(4).
- Load test in accordance with API 17D-307.5.
- Spring balance testing.
- Hydrostatic test in accordance with API 17D:307.
- Hydrostatic pressure cycle test in accordance with API 17D-307.4 (Tbl 307.1).
- Life-cycle test in accordance with API 17D-307.
- Actuator seal test in accordance with API 6A-PR2-F2.5.1(a).
- Minimum and maximum temperature test (PR2-F2.5.1-(c) (d), Table F2.2).
- Temperature cycling test (PR2-F2.5.1-(e), Table F2.2 and F1.12.3 (e) to (q).




Engineering expertise in subsea actuation technology

Subsea valve applications, which usually involve vital failsafe and associated safety related duties, represent an area of technology demanding the very highest levels of quality and product integrity to ensure reliable long-term performance. Rotork's engineering group works closely with contractor and end-user engineers to meet specific project requirements. In this task, the company can also draw upon the experience of an installed base of designs encompassing pressure compensated rack and pinion, scotch-yoke and linear actuators for both double-acting and spring-return duties, equipped with ROV and/or diver operated facilities.

Material selection and certification of key components or assemblies is important when providing a subsea actuation solution. We have extensive experience providing stainless steel hydraulic cylinder assemblies, stainless steel torque tool drive extensions, inconel overlays or inserts for the override drive and indicator drive on seawater exposed areas and, stainless steel position transducer assemblies with electrical connectors.

Part of the Rotork subsea solution for ROV operated overrides includes the ability to provide adjustable extensions between the ISO torque tool receptacle (bucket) and override input/ drive shaft located on the actuator. This allows the receptacle to be positioned remote from the actuator to facilitate easier ROV or diver access with the tool.

Furthermore, Rotork has two important unique capabilities, its declutchable mounting option for retrievable applications and a simple yet sophisticated system for monitoring of valve and actuator performance that includes partial stroke testing.



Unique Capabilities

Mounting Declutch System


On retrievable applications such as some SSIV duties, one design option provides for interchangeability between the actuator and a ROV operated gearbox by means of transition spools and quick release methods. For total valve control this design has been further developed to provide the ability to declutch the actuator and remove it completely without affecting the valve position, whilst maintaining full local valve control by means of the gearbox.

Rotork has developed this declutch actuator system to provide complete flexibility for the operator. It has been specified for deep water applications including SSIV and other critical valve duties, including projects where the valve has been deployed separately from the actuator and when one actuator is required to operate more than a single valve installation.

In addition to the above, the functional and safety advantages of the declutch actuator include the following: simplification of actuator removal with associated cost economies, the ability to fully stroke the actuator independently of the valve or commission the actuator without operating the valve, partial stroke testing without risking valve closure, and ability to operate the valve in the event of a hydraulic power failure.

How does it work?

The automatic clutch system consists of two coupling joints with a dog-tooth mechanism, one assembled on the actuator and the other on the spool piece. When the coupling joint is engaged, the actuator can cycle the valve. When disengaged, the actuator can be stroked freely without cycling the valve. When the actuator is commissioned, the clutch is lowered into place. The actuator is fully stroked and automatically finds the correct position to engage with the valve. The valve can be operated by the ROV override on the spool piece if the actuator is removed or remains installed but disconnected from its remote power source.



De-clutch system and alignment pins.



www.rotork.com

A full listing of our worldwide sales and service network is available on our website.

Rotork plc Brassmill Lane, Bath, UK *tel* +44 (0)1225 733200 *email* mail@rotork.com

PUB022-001-00 Issue 03/22 As part of a process of on-going product development, Rotork reserves the right to amend and change specifications without prior notice. Published data may be subject to change. For the very latest version release, visit our website at www.rotork.com

The name Rotork is a registered trademark. Rotork recognises all registered trademarks. Published and produced in the UK by Rotork. POLJB0322