

## KTM<sup>TM</sup> Virgo<sup>TM</sup> Series Trunnion Ball Valves Delivering value with a comprehensive range

of products that meets your operational demands.





## What is Important When You Purchase Valves for Your Process?

- Reliability
- Long life
- Low emissions
- Local support
- Low cost of ownership
- All of the above

With pressure to improve your bottom line, ever increasing quality and safety measures to implement, and more stringent regulatory requirements to comply with, you need confidence in your valve performance so that you have the ability to spend your time elsewhere. For high-quality, reliable ball valves from a trusted supplier, look to Emerson's **KTM** Virgo Series range to meet your needs.

## Emerson's Commitment to Excellence With KTM Virgo Series Products

Emerson is committed to delivering quality Trunnion Ball Valve products that meet or exceed your expectations. We continue to improve our performance levels through the use of innovative technologies and processes, perfect execution principles, and promoting safety and quality among our employees.

Our pursuit of excellence drives Emerson to provide products and services that the industry demands. Utilization of the latest design tools helps ensure product functionality, state-of-the-art manufacturing facilities control product builds from start to finish, and rigorous testing practices confirm product quality before they are delivered to you.

## The Best Support You May Never Need

The true value of a supplier is about the attention you get before the sale and the support you receive after. Backed by the global strength of Emerson and our local providers, we deliver superior pre- and post-sales support—including around-the-clock access to inventory and a comprehensive range of services. Our strategic stocking locations ensure short lead times, and product is ready when you need it. Our capability to provide broader solutions allows you to focus attention on keeping your plant operating smoothly.

With the **KTM** Virgo Series product line, Emerson has the perfect ball valve to fit your process. Whether your application requires a 2" off-the-shelf soft-seated trunnion ball valve, a custom 36" valve or something in between, Emerson can deliver.







**Forged Trunnion Ball Valves** 

Trunnion ball valves are utilized in some of the most demanding processes in practically every industry. Whether you are controlling a chemical process, isolating an upstream oil and gas operation, or protecting a midstream pipeline, **KTM** Virgo Series Ball Valves safely and effectively manage these demands. **KTM** Virgo Series valves are available in various configurations to provide unsurpassed performance in all your applications.

| Product Reference Standards    |  |
|--------------------------------|--|
| Design and Manufacturing       | API 6D   |
| Face to Face                   | ASME B 16.10, API 6D   |
| Flange Dimensions              | ASME B 16.5 (up to 24"), ASME B16.47 Series A (26" and above)        |
| Butt Weld Valve Ends           | ASME B16.25  |
| Pressure Tests                 | API 6D, API 598, BS EN 12266 -1 and 2                                |
| Quality/Product Certifications | ISO 9001, API 6D, PED 2014/68/EU, EAC (Russia), ATEX and OSHAS 18001 |
| Safety Reliability             | SIL3   |
| Fugitive Emissions             | ISO 15848  |

<sup>\*</sup>Valve conforming to NACE MR 0175 / ISO 15156 / MR 0103 can be supplied. Environmental restrictions may apply.

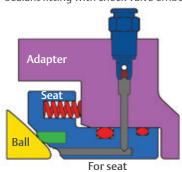
### **Product Control**

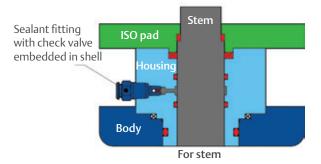
- Material traceability is maintained on all **KTM** Virgo Series ball valves.
- All KTM Virgo Series ball valves are tested and documented prior to shipment.
- $\bullet \ \ Certificate \ of \ Compliance, \ material \ and \ mechanical \ test \ reports \ are \ provided \ with \ all \ products.$

## **Dependability for Your Process**

Maximizing process uptime is critical to your plant achieving maximum output. All the components in the process must perform at their peak to make this to happen. To provide highest performance for isolation valve applications all **KTM** Virgo Series ball valve can be supplied in a variety of materials, body and trim configurations, and end connections to precisely fit your applications. Each valve includes industry-leading features that provide the reliability you are looking for in your process.

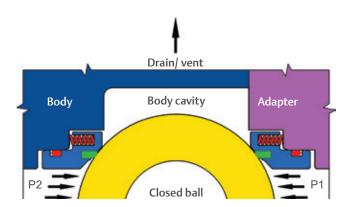
Sealant fitting with check valve embedded in shell





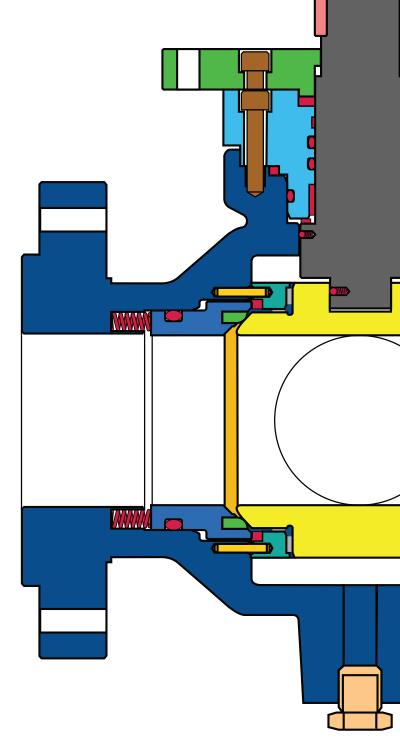
#### **Sealant Injection**

In the event of seat or seal damage due to contamination, an emergency seal can be formed using seat sealant injection.



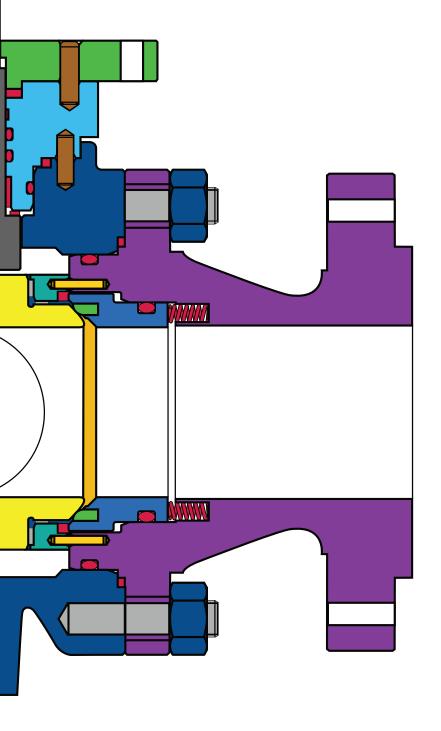
#### **Double Block and Bleed**

Spring loaded floating seats maintain contact with the ball and provide a tight shut off even at low pressure differential. Independent sealing of upstream and downstream sides facilitates draining/venting of the body cavity, thus the double block and bleed operation.

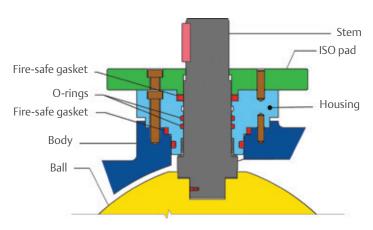


- Forged or Cast Construction
- Production valves are 100% tested
- Dual trunnion plate design for increased ball stability. Few pin type designs are also available
- Bi-directional zero leakage maximum life with minimum maintenance
- Self-lubricating stem and trunnion bearings

**KTM** Virgo Series trunnion ball valves are manufactured with the highest level of integrity, to provide you with the greatest confidence in their ability to perform. Our engineering team focuses on providing products that meet or exceed industry standards and regulations using the latest engineering design tools. During manufacturing, Emerson utilizes state-of-the-art equipment and techniques to produce **KTM** Virgo Series products. Each **KTM** Virgo Series valve is then validated in an industry-leading in-house test facility.

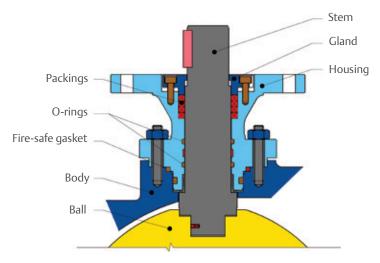


- ISO 5211 mounting allows for easy automation
- Low operating torques for cost effective automation
- Compression springs provide uniform loading of seats, ensuring sealing at low pressures
- Piggable bore



#### **O-ring Stem Sealing**

The O-ring seal arrangement features a triple stem seal with two O-rings and a fire safe gasket. Rigorous fugitive emissions testing requirements are reliably met utilizing this O-ring stem seal.



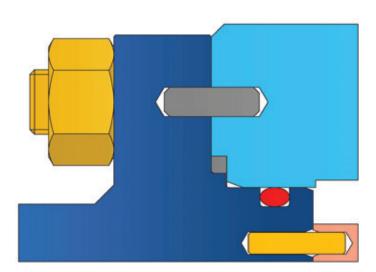
#### Adjustable packing stem sealing

For applications that benefit from the flexibility of a fully adjustable packing gland, this multi stem seal consists of a layered graphite packing gland set and double shaft O-rings. The adjustable seal permits constant adherence to stringent fugitive emissions testing requirements.

**Note:** cast 2 Piece Series N Ball Valve representative drawing only. Consult Emerson Sales for actual product drawings.

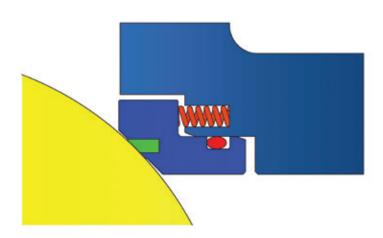
## **Maintain Your Plant Safety**

Safety is at the top of everyone's priority list and protecting your personnel as well as your plant is critical. **KTM** Virgo Series trunnion ball valves are designed to make maintaining a safe process easier with features like a blowout-proof stem, built in anti-static devices, and extra wall thickness for increased corrosion resistance, to name a few. **KTM** Virgo Series valves have been rigorously evaluated and are SIL 3 capable. These valves have been designed to meet rigorous industry certifications such as API 6D.



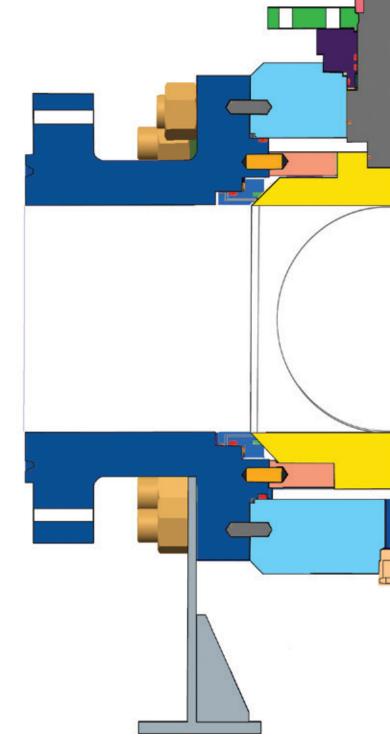
#### **Double Body sealing**

Pipelines often put stress on valve body seals. To overcome these stresses and to ensure a leak free joint, a double body seal is utilized.

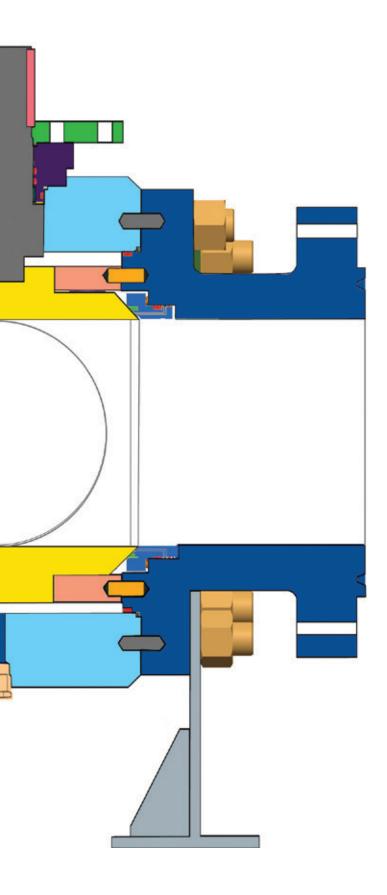


#### Fire Safe Design

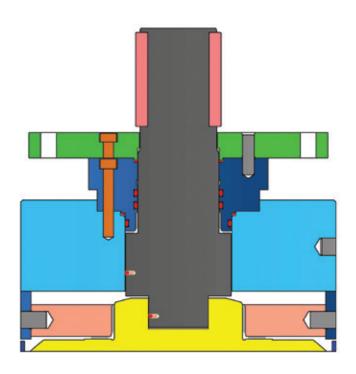
To increase safety, the valve is fire safe designed.



- Sealant Injection
- Double Block and Bleed
- Extra wall thickness for increased corrosion allowance
- Blowout-proof stem

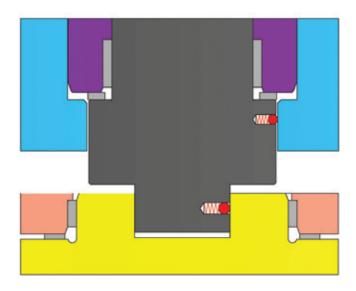


- SIL 3 capable
- Anti-static device maximizes safety
- Low fugitive emissions



#### **Blowout Proof Stem**

The blowout-proof stem provides positive stem retention.

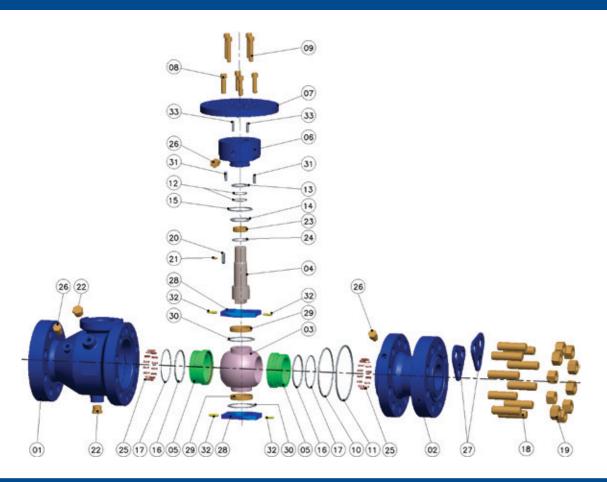


#### **Built-in Anti-static Devices**

Built-in antistatic devices in the valve stem ensure electrical continuity between ball, stem and body providing increased safety.

**Note:** forged 3 Piece Series N Ball Valve representative drawing only. Consult Emerson Sales for actual product drawings.

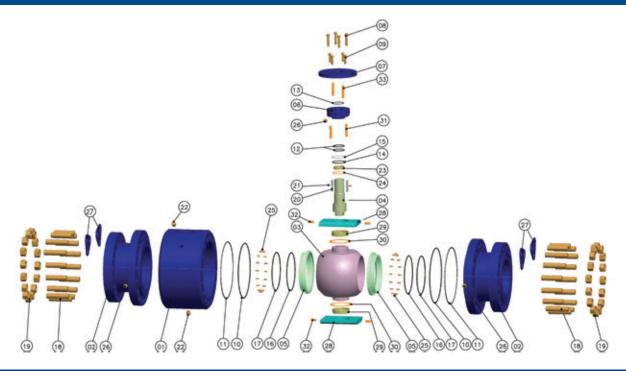
## Materials of Construction - 2 piece cast design



| Item No. | Part Name   | Carbon/Carbon  | Carbon/Stainless   |
|----------|---|--|--|
| 01       | Body  | ASTM A216 GR. WCB  | ASTM A216 GR. WCB  |
| 02       | Adapter   | ASTM A216 GR. WCB  | ASTM A216 GR. WCB  |
| 03       | Ball  | ASTM A105 with 1 MIL ENP                                       | ASTM A182 GR. F316/ASTM A351 GR. CF8M                            |
| 04       | Stem  | ASTM A322 GR. 4140 with 1 MIL ENP                              | ASTM A479 TYPE 316   |
| 05       | Seat  | ASTM A105 with 1 MIL ENP+Devlon                                | ASTM A182 GR. F316+Devlon  |
| 06       | Housing   | ASTM A216 GR. WCB/ASTM A105                                    | ASTM A216 GR. WCB/ASTM A105                                      |
| 07       | ISO pad   | ASTM A216 GR. WCB/ASTM A105                                    | ASTM A216 GR. WCB/ASTM A105                                      |
| 08       | Fastener (ISO Pad-Housing)                                  | ASTM A193 GR. B7M  | ASTM A193 GR. B7M  |
| 09       | Fastener (Housing-Body)                                     | ASTM A193 GR. B7M  | ASTM A193 GR. B7M  |
| 10       | O-ring (Body Seal)  | HNBR   | HNBR   |
| 11       | Gasket (Body Seal)  | Graphite   | Graphite   |
| 12       | O-ring (Stem Seal)  | HNBR   | HNBR   |
| 13       | Gasket (Stem Seal)  | Graphite   | Graphite   |
| 14       | O-ring (Housing Seal)                                       | HNBR   | HNBR   |
| 15       | Gasket (Housing Seal)                                       | Graphite   | Graphite   |
| 16       | O-ring (Seat Seal)  | HNBR   | HNBR   |
| 17       | O-ring (Seat Sealant)                                       | HNBR   | HNBR   |
| 18       | Stud (Body-Adapter)   | ASTM A193 GR. B7M  | ASTM A193 GR. B7M  |
| 19       | Nut (Body-Adapter)  | ASTM A194 GR. 2HM  | ASTM A194 GR. 2HM  |
| 20       | Key   | ASTM A321 GR. 1040   | ASTM A321 GR.1040  |
| 21       | Cap Screw (Key-Stem)  | ASTM A193 GR. B8M  | ASTM A193 GR. B8M  |
| 22       | Drain and Vent Plug   | ASTM A105  | ASTM A105  |
| 23       | Bearing (Stem)  | SS316+PTFE   | SS316+PTFE   |
| 24       | Thrust Washer (Stem)  | SS316+PTFE   | SS316+PTFE   |
| 25       | Seat Spring   | ASTM B637 UNS N07750   | ASTM B637 UNS N07750   |
| 26       | Sealant Fitting for NPS 4 Class 600 and above               | ASTM A479 Type 316   | ASTM A479 Type 316   |
| 27       | Lifting Hook for NPS 4 Class 600 and above                  | Carbon Steel   | Carbon Steel   |
| 28       | Trunnion Plate  | ASTM A216 GR. WCB/ASTM A105                                    | ASTM A216 GR. WCB/ASTM A105                                      |
| 29       | Bearing (Trunnion Plate)                                    | SS316+PTFE   | SS316+PTFE   |
| 30       | Thrust Washer (Trunnion)                                    | SS316+PTFE   | SS316+PTFE   |
| 31       | Dowel (Body-Housing)  | ASTM A321 GR. 1040   | ASTM A321 GR.1040  |
| 32       | Dowel (Trunnion Plate-Body/Adapter)                         | ASTM A276 Type 316   | ASTM A276 Type 316   |
| 33       | Dowel (ISO Pad-Housing)                                     | ASTM A321 GR. 1040   | ASTM A321 GR.1040  |
| Ĺ        | Note: information shown for Series N Trunnion Ball Valve Si | zes NPS 2, 3, 4, 6 Class 600, 900, 1500; NPS 8, 10, 12 Class 1 | 150, 300, 600, 900 and 1500; NPS 14, 16, 18 Class 150, 300, 600, |

**Note:** information shown for Series N Trunnion Ball Valve Sizes NPS 2, 3, 4, 6 Class 600, 900, 1500; NPS 8, 10, 12 Class 150, 300, 600, 900 and 1500; NPS 14, 16, 18 Class 150, 300, 600 900; NPS 20 and NPS 24 Class 150, 300 and 600. For other sizes and materials, contact your local Emerson sales office or Emerson Automation Solutions representative.

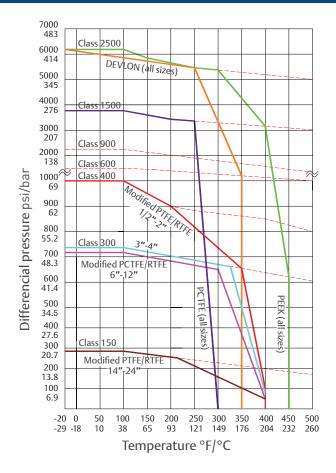
## Materials of Construction - 3 piece forged design



|      |   | 11L                                       | 16L                                       | 8LL                                       | 86L                                       |
|------|---|---|---|---|---|
|      |   | Body - A105                               | Body - A105                               | Body - LF2                                | Body - LF2                                |
| Item |   | Trim - CS with ENP                        | Trim - SS                                 | Trim - CS with ENP                        | Trim - SS                                 |
| No.  | Part Name                                     | Insert - Devlon                           | Insert - Devlon                           | Insert - Devlon                           | Insert - Devlon                           |
| 01   | Body  | ASTM A105                                 | ASTM A105                                 | ASTM A350 GR. LF2                         | ASTM A350 GR. LF2                         |
| 02   | Adapter                                       | ASTM A10 5                                | ASTM A105                                 | ASTM A350 GR. LF2                         | ASTM A350 GR. LF2                         |
| 03   | Ball  | ASTM A105 with ENP<br>A694 F60 with ENP   | ASTM A182 GR.F316<br>ASTM A182 GR. F51    | A350 LF2 with ENP<br>A694 F60 with ENP    | ASTM A182 GR.F316<br>ASTM A182 GR. F51    |
| 04   | Stem  | ASTM A 182 Gr. FXM19<br>ASTM A182 Gr. F51 | ASTM A 182 Gr. FXM19<br>ASTM A182 Gr. F51 | ASTM A 182 Gr. FXM19<br>ASTM A182 Gr. F51 | ASTM A 182 Gr. FXM19<br>ASTM A182 Gr. F51 |
| 05   | Seat  | ASTM A105 with ENP+Devlon                 | ASTM A182<br>GR.F316+Devlon               | ASTM A350 GR.LF2 with ENP+Devlon          | ASTM A182 GR.F316+Devlon                  |
| 06   | Housing                                       | ASTM A105                                 | ASTM A105                                 | ASTM A350 GR.LF2                          | ASTM A350 GR.LF2                          |
| 07   | ISO Pad                                       | ASTM A105                                 | ASTM A105                                 | ASTM A350 GR.LF2                          | ASTM A350 GR.LF2                          |
| 08   | Fastener (Iso Pad-Housing)                    | ASTM A193 GR. B7M                         | ASTM A193 GR. B7M                         | ASTM A320 GR.L7M                          | ASTM A320 GR.L7M                          |
| 09   | Fastener (Housing-Body)                       | ASTM A193 GR. B7M                         | ASTM A193 GR. B7M                         | ASTM A320 GR.L7M                          | ASTM A320 GR.L7M                          |
| 10   | O-ring (Body Seal)                            | HNBR                                      | HNBR                                      | HNBR (low temperature)                    | HNBR (low temperature)                    |
| 11   | Gasket (Body Seal)                            | Graphite                                  | Graphite                                  | Graphite                                  | Graphite                                  |
| 12   | O-ring (Stem Seal)                            | HNBR                                      | HNBR                                      | HNBR (low temperature)                    | HNBR (low temperature)                    |
| 13   | Gasket (Stem Seal)                            | Graphite                                  | Graphite                                  | Graphite                                  | Graphite                                  |
| 14   | O-ring (Housing Seal)                         | HNBR                                      | HNBR                                      | HNBR (low temperature)                    | HNBR (low temperature)                    |
| 15   | Gasket (Housing Seal)                         | Graphite                                  | Graphite                                  | Graphite                                  | Graphite                                  |
| 16   | O-ring (Seat Seal)                            | HNBR                                      | HNBR                                      | HNBR (low temperature)                    | HNBR (low temperature)                    |
| 17   | O-ring (Seat Sealant)                         | HNBR                                      | HNBR                                      | HNBR (low temperature)                    | HNBR (low temperature)                    |
| 18   | Stud (Body- Adapter)                          | ASTM A193 GR. B7M                         | ASTM A193 GR. B7M                         | ASTM A320 GR.L7M                          | ASTM A320 GR.L7M                          |
| 19   | Nut (Body-Adapter)                            | ASTM A194 GR. 2HM                         | ASTM A194 GR. 2HM                         | ASTM A194 GR.7M                           | ASTM A194 GR.7M                           |
| 20   | Key   | ASTM A321 GR.1040                         | ASTM A321 GR.1040                         | ASTM A182 GR.F51                          | ASTM A182 GR.F51                          |
| 21   | Cap Screw (Key- Stem)                         | ASTM A193 GR. B8M                         |
| 22   | Drain and Vent Plug                           | ASTM A105                                 | ASTM A105                                 | ASTM A350 GR.LF2                          | ASTM A350 GR.LF2                          |
| 23   | Bearing (Stem)                                | SS316+PTFE                                | SS316+PTFE                                | SS316+PTFE                                | SS316+PTFE                                |
| 24   | Thrust Washer (Stem)                          | SS316+PTFE                                | SS316+PTFE                                | SS316+PTFE                                | SS316+PTFE                                |
| 25   | Seat Spring                                   | ASTM B637 UNS N07750                      |
| 26   | Sealant Fitting for NPS 4 Class 600 and above | ASTM A479 Type 316                        |
| 27   | Lifting Hook for NPS 3 Class 1500 and above   | Carbon Steel                              | Carbon Steel                              | Low temperature<br>Carbon Steel           | Low temperature<br>Carbon Steel           |
| 28   | Trunnion Plate                                | ASTM A105                                 | ASTM A105                                 | ASTM A350 GR.LF2                          | ASTM A350 GR.LF2                          |
| 29   | Bearing (Trunnion Plate)                      | SS316+PTFE                                | SS316+PTFE                                | SS316+PTFE                                | SS316+PTFE                                |
| 30   | Thrust Washer (Trunnion)                      | SS316+PTFE                                | SS316+PTFE                                | SS316+PTFE                                | SS316+PTFE                                |
| 31   | Dowel (Body-Housing)                          | ASTM A321 GR.1040                         | ASTM A321 GR.1040                         | ASTM A182 GR.F51                          | ASTM A182 GR.F51                          |
| 32   | Dowel (Trunnion Plate- Body/ Adapter)         | ASTM A276 Type 316                        |
| 33   | Dowel (Iso Pad-Housing)                       | ASTM A321 GR.1040                         | ASTM A321 GR.1040                         | ASTM A182 GR.F51                          | ASTM A182 GR.F51                          |
| L    | · · · · · · · · · · · · · · · · · · ·         | UDC 2 4 E CL 4 E 0 200 C00 L              | IDS 3 Cl 4 EQ 300 COO 000 N               | IDC 4.6L 4.50 200 600 000                 | 4500 12500                                |

**Note:** information shown for Series N Trunnion Ball Valve NPS 2x1.5 Class 150, 300, 600; NPS 3 Class 150, 300, 600, 900; NPS 4 Class 150, 300, 600, 900, 1500 and 2500; NPS 6, 8, 10, 12, 14, 16, 18, 20 Class 150, 300, 600, 900, 1500; 24, 26, 28, 30 Class 150, 300, 600, 900; NPS 32, 34 Class 150, 300, 600 and NPS 36 Class 150, 300. For other sizes and materials, contact your local Emerson sales office or Emerson Automation Solutions representative.

## **Pressure Temperature Ratings**



### **Temperature Limits**

Typical values for commonly used materials

|                         |                    | Lower limit<br>°F (°C) | Upper limit<br>°F (°C) |
|-------------------------|--------------------|------------------------|------------------------|
|                         | WCB                | -20 (-29)              | 797 (425)              |
| _                       | A105               | -20 (-29)              | 797 (425)              |
| Body<br>Material        | LCC                | -50 (-46)              | 653 (345)              |
| Bo                      | LF2                | -50 (-46)              | 797 (425)              |
| _                       | CF8M               | -425 (-254)            | 1000 (538)             |
|                         | F316               | -325 (-198)            | 1000 (538)             |
| <b>t</b> _              | Modified PTFE/RTFE | -321 (-196)            | As per graph           |
| nse<br>eria             | PEEK               | -166 (-110)            | As per graph           |
| Seat Insert<br>Material | Devlon® V-API      | -40 (-40)              | As per graph           |
| ν, _                    | PCTFE              | -321 (-196)            | As per graph           |

These ratings are a general guide. It is important that you analyze all aspects of your application. Due to the variety of operating conditions and applications for these products, the user, through his / her own analysis and testing, is solely responsible for making the final selection of the products and assuming that all performance, safety and warning requirements of the application are met.

## **Common Applications**

## **Trunnion Valve Applications**

## Gathering

- Onshore
- Offshore
- Headers and Manifolds
- Isolation
- ESDV and SDV and BDV
- Safety Systems
- Metering

#### **Distribution and Transmission**

- Compressor Stations
- Metering and **Regulating Stations**
- Bypass Lines
- Isolation
- ESDV and SDV and BDV
- Safety Systems
- AOV and ROV
- Trunk and Lateral Lines
- Tanks and Terminals

### **Processing**

- Separators and Treaters
- Metering
- Isolation
- ESDV and SDV and BDV
- Safety Systems
- Bypass lines

## Retining

- Atmospheric Distillation
- Vacuum Distillation
- Continuous Catalytic Reforming
- Fixed Bed Hydrotreating
- Fixed Bed Hydrocracking
- Delayed Coking
- Visbreaking
- Deasphalting
- Gasification

#### Chemical and **Petrochemical**

- Ethylene plants
- Ethylene crackers
- Propylene plants
- Hydrogen gas service
- Propane gas service
- Brine, CO<sub>2</sub> vapor and steam service
- Cryogenic services
- Thermal fluids
- Tail gas
- Hydrocarbon gas service
- Flare inlet and manifold isolation
- PSA and molecular sieves
- Coker plants
- Pump isolation

## Other Applications

- Power Generation
- Storage and Distribution
- Tanks and Terminals
- · Cooling water
- Equipment isolation



## Series N - without Gland

## Side Entry Soft Seated Trunnion Ball Valve with O-ring Stem Seal

This **KTM** Virgo Series is available with a large variety of body, seat and seal materials arrangements to best fit your process requirements. Stem seal leak resistance and stringent fugitive emissions compliance are maintained through a multiple stem seal design that includes two O-rings and a fire-safe gasket. This stem seal arrangement maintains sealing performance without the need for adjustments.



- Body Configurations: 2 Piece Cast, 2 Piece Forge design also available, 3 piece Forged
- Available Size: 2" to 36"
- Pressure Classes: ASME 150# to 2500#
- Featured Certification: API 6D
- Body Materials: Carbon Steel, Stainless Steel, Low Temp Carbon Steel, Duplex, Alloys
- Activation Options: Manual, Bare Stem, Gear, Hand Lever, Fully Automated
- Bore: Full, Reduced

## Product Selection Code - Series N - without Gland, Soft seated

| Size  |  | Series | _ | Configuration | Construction | _ | End<br>Connection                                  | Ratings                    | _ | Bore   | _ | Dody.                                     | body                                      |   |   | Coating<br>(Ball and Seat) | - | Seat Insert<br>(Ball Seal) | _ | Seals  | (O-ring, Lipseal,<br>Gasket) | _ | Operator                   | _ | Other<br>(If Applicable)                     | - | Sub series     |
|---|--|--------|---|---------------|--------------|---|--|----------------------------|---|--------|---|---|---|---|---|----------------------------|---|----------------------------|---|--|------------------------------|---|----------------------------|---|--|---|----------------|
| 2<br>3<br>4<br>6<br>8<br>10<br>12<br>14<br>16<br>18<br>20 | 22<br>24<br>26<br>28<br>30<br>32<br>34<br>36 | N      |   | L             | 2<br>R<br>F  |   | RF<br>RS<br>FF<br>FS<br>RT<br>BW<br>BP<br>HB<br>ZZ | 1<br>2<br>3<br>5<br>6<br>9 |   | F<br>R |   | C<br>1<br>8<br>7<br>2<br>6<br>5<br>4<br>3 | 9<br>A<br>D<br>E<br>F<br>G<br>M<br>N<br>Z | 1<br>8<br>L<br>6<br>2<br>7<br>P<br>5<br>3<br>4<br>A | U<br>9<br>D<br>E<br>F<br>G<br>M<br>N<br>Z | 1<br>2<br>3<br>N<br>Z      |   | G<br>L<br>P<br>E<br>V<br>Z |   | 1<br>2<br>3<br>4<br>5<br>6<br>7<br>A<br>K<br>E | F<br>L<br>T<br>Z             |   | A<br>B<br>C<br>G<br>L<br>Z |   | SI<br>SE<br>DP<br>NF<br>SD<br>MF<br>BE<br>ZZ |   | C2<br>F1<br>F2 |

#### Series

N Soft seated Trunnion Side Entry

#### Configuration

Standard (Trunnion) - API6D

#### Construction

- Two Piece Cast
- R Two Piece - Forged
- Three Piece Forged F

#### **End Connection**

- Flanged Raised Face Serrated
- Flanged Raised Face Smooth
- Flanged Flat Face Serrated
- Flanged Flat Face Smooth
- RT Flanged RTJ
- **BW** Butt Weld
- Butt Weld with pup piece
- **HB** Hub connection
- **ZZ** Other than above

#### Ratings

- 150# 1
- 1500# 2
- 300# 3
- 5 2500#
- 6 600#
- 9 900# Bore

- Full
- Reduced/ Regular

- C **WCB**
- 1 A105
- L LCB
- 8 LF2
- 7 WCC
- 2 LCC
- 6 CF8M or F316
- 5 CF3M or F316L
- 4 CF8 or F304
- 3 CF3 or F304L
- 9 F60 (Carbon Steel)
- Α F6A

- Duplex (4A or F51)
- E Super Duplex (5A or F53)
- Super Duplex (6A or F55)
- G Duplex F60
- Inconel (825 or Cu5MCuC)
- Inconel(625 or CW6MC)
- Other than above

#### Ball / Seat Ring/ Stem

- A105 / A105 / 4140
- LF2 | LF2 | 17-4 PH
- LF2 / LF2 / LF2
- 316 / 316 / 316
- 316 / 316 / 17-4 PH
- 316 / 316 / Duplex
- 316 / 316 / Inconel
- 316L / 316L / 316L
- 316 / 316 / XM-19
- 304 | 304 | 304
- F6A / F6A / 410
- Duplex / 316 / 316
- Duplex / 316 / 17-4 PH
- F60 (Carbon Steel)
- Duplex (4A or F51)
- Super Duplex (5A or F53)
- Super Duplex (6A or F55)
- Duplex F60
- Inconel (825 or Cu5MCuC)
- Inconel (625 or CW6MC)
- Other than above

#### Coating (Ball and Seat Rings)

- ENP 1 mil (25 micron)\*
- ENP 2 mil (50 micron)\*
- ENP 3 mil (75 micron)\*
- Not Applicable
- Other than above
- Also for stem, if in Carbon steel material

#### Seat Insert (Ball Seal)

- RTFE G
- L Devlon
- **PEEK**
- PCTFE (Kel F)

- V Viton
- Other than above

#### Seals (O-ring\*, Lip Seal, Gasket)

- **HNBR**
- HNBR 90 Durometer 2
- HNBR AED (90D) 3
- 4 **HNBR Low Temp**
- 5 FKM / Viton
- FKM AED / Viton AED 6
- 7 FKM Low Temp
- Α **FFPM**
- K **FFKM**
- F **FPDM**
- **EPDM AED**
- Lip Seals (Material As Specified)
- PTFE sealing (No graphite) \*
- Other than above
- AED O-rings mandatory for ASME Class 600 and above
- Non Fire Safe sealing

#### Operator

- Actuator
- Bare Stem
- Gear with Chain Wheel
- Gear with Hand Wheel
- Lever / Wrench L
- Other than above

#### Other (If Applicable)

- Sealant Injection
- SE Stem Extension
- DP Double Piston Effect (Non Relieving)
- NF Non Fire Safe
- SD Single Piston Effect (U/S); Double Piston Effect(D/S)
- Multiple Features e.g. stem extension with
- **Bonnet Extension**
- ZZ Other than above

#### Sub series

- Standard Series
- Forging Series-India
- Forging Series-Italy

**EXAMPLE:** - RT 2 - F 7 N - P 2 C 6 -Soft seated trunnion side entry ball valve, standard configuration API 6D, 2 piece cast body, RTJ flanged ends, 1500# class, full bore, WCB body, 316 ball, seat rings and

duples SS stem, ENP not applicable, PEEK seat inserts, FKM/Viton AED O- rings, gear with handwheel, other requirements than stated requirements, standard series. **EXAMPLE:** 12 N -F - RF 3 - R -7 3 - L -L - -

Soft seated trunnion side entry ball valve, standard configuration API 6D, 3 piece forged body, raised faced ends, 300# class, reduced bore, LF2 body, 316 ball, seat rings and XM-19 stem, ENP not applicable, devlon seat inserts, lip seals, gear operator with handwheel, stem extension, forging series-India.

## Series N - with Gland

# Side Entry Soft Seated Trunnion Ball Valve with Adjustable Packing Gland Stem Seal

This KTM Virgo Series ball valve is optimized for your applications benefiting from an adjustable packing gland. This KTM Virgo Series valve offers a fully adjustable layered graphite packing gland and a double O-ring seal to provide the utmost leak integrity and adherence to demanding fugitive emissions standards for your processes.



- Body Configuration: 2 Piece Cast
- Available Size: 2" to 36"
- Pressure Classes: ASME 150# to 1500#
- Featured Certification: API 6D
- Body Materials: Carbon Steel, Stainless Steel, Low Temp Carbon Steel, Duplex, Alloys
- Activation Options: Manual, Bare Stem, Gear, Hand Lever, Fully Automated
- Bore: Full, Reduced

## Product Selection Code - Series N with Gland, Soft seated

|   | Size                       | Series | _ | Configuration | Construction | _ | End<br>Connection                                  | Ratings               | _ | Bore   | _ | Dody.           | boay                       |   |            | Coating<br>(Ball and Seat) | - | Seat Insert<br>(Ball Seal) | _ | Seals  |                  | _ | Operator                   | _ | Other<br>(If Applicable)                     | - | Sub-series |
|---|----------------------------|--------|---|---------------|--------------|---|--|-----------------------|---|--------|---|-----------------|----------------------------|---|------------|----------------------------|---|----------------------------|---|--|------------------|---|----------------------------|---|--|---|------------|
| 2<br>3<br>4<br>6<br>8<br>10<br>12<br>14<br>16<br>18<br>20 | 22<br>24<br>28<br>30<br>36 | N      |   | G             | 2            |   | RF<br>RS<br>FF<br>FS<br>RT<br>BW<br>BP<br>HB<br>ZZ | 1<br>2<br>3<br>6<br>9 |   | F<br>R |   | C L 7 2 6 5 4 3 | D<br>E<br>F<br>M<br>N<br>Z | 1<br>8<br>L<br>6<br>2<br>7<br>P<br>5<br>3<br>4<br>A | UY9DEFGMNZ | 1<br>2<br>3<br>N<br>Z      |   | G<br>L<br>P<br>E<br>V<br>Z |   | 1<br>2<br>3<br>4<br>5<br>6<br>7<br>A<br>K<br>E | F<br>L<br>T<br>Z |   | A<br>B<br>C<br>G<br>L<br>Z |   | SI<br>SE<br>BE<br>DP<br>NF<br>SD<br>MF<br>ZZ |   | C2         |

#### **Series**

N Soft seated Trunnion Side Entry

#### Configuration

G Standard with Gland Packing (Trunnion) - API 6D

#### Construction

2 Two Piece - Cast

#### **End Connection**

- RF Flanged Raised Face Serrated
- RS Flanged Raised Face Smooth
- FF Flanged Flat Face Serrated
- FS Flanged Flat Face Smooth
- RT Flanged RTJ
- **BW** Butt Weld
- **BP** Butt Weld with pup piece
- **HB** Hub connection
- **ZZ** Other than above

#### Ratings

- **1** 150#
- **2** 1500#
- 3 300#
- 6 600#9 900#
- Bore

#### F F

- F Full
- R Reduced/ Regular

#### Body

- **C** WCB
- L LCB
- **7** WCC
- 2 ICC
- **6** CF8M
- **5** CF3M
- 4 CF8
- **3** CF3
- **D** Duplex 4A
- E Super Duplex 5A
- F Super Duplex 6A

- M Inconel Cu5MCuC
- N Inconel CW6MC
- Z Other than above

#### Ball / Seat Ring/ Stem

- 1 A105 / A105 / 4140
- 8 LF2 / LF2 / 17-4 PH
- L LF2 / LF2 / LF2
- **6** 316 / 316 / 316
- 2 316 / 316 / 17-4 PH
- **7** 316 / 316 / Duplex
- P 316 / 316 / Inconel
- **5** 316L/316L/316L
- **3** 316 / 316 / XM-19
- 4 304 / 304 / 304
- **A** F6A / F6A / 410
- **U** Duplex / 316 / 316
- Y Duplex / 316 / 17-4 PH
- 9 F60 (Carbon Steel)
- D Duplex (4A or F51)
- E Super Duplex (5A or F53)
- F Super Duplex (6A or F55)
- **G** Duplex F60
- M Inconel (825 or Cu5MCuC)
- N Inconel (625 or CW6MC)
- Z Other than above

#### Coating (Ball and Seat Rings)

- 1 ENP 1 mil (25 micron)\*
- 2 ENP 2 mil (50 micron)\*
- 3 ENP 3 mil (75 micron)\*
- N Not Applicable
- **Z** Other than above
- \* Also from stem, if in Carbon steel material

#### Seat Insert (Ball Seal)

- **G** RTFE
- L Devlon
- P PEEK
- E PCTFE (Kel F)
- **V** Viton

#### **Z** Other than above

#### Seals (O-ring\*, Lip Seal, Gasket)

- 1 HNBR
- 2 HNBR 90 Durometer
- 3 HNBR AED (90D)
- 4 HNBR Low Temp
- 5 FKM / Viton
- 6 FKM AED / Viton AED
- 7 FKM Low Temp
- A FEPM
- K FFKM
- F FPDM
- F EPDM AED
- L Lip Seals (Material As Specified)
- T PTFE sealing (No graphite) \*\*
- **Z** Other than above
- \* AED Orings mandatory for ASME Class 600 and above
- \*\* Non Fire Safe sealing

#### Operator

- A Actuator
- B Bare Stem
- C Gear with Chain Wheel
- **G** Gear with Hand Wheel
- L Lever / Wrench
- **Z** Other than above

#### Other (If Applicable)

- SI Sealant Injection
- **SE** Stem Extension
- **BE** Bonnet Extension
- **DP** Double Piston Effect (Non Relieving)
- NF Non Fire Safe
- $\begin{tabular}{ll} \textbf{SD} & Single Piston Effect (U/S); Double Piston \\ & Effect(D/S) \end{tabular}$
- **MF** Multiple Features e.g. stem extension with DP seats
- **ZZ** Other than above

#### **Sub series**

C2 Standard Series

## EXAMPLE: 10 N - G 2 - RF 6 - R - C 1 1 - 6 - G - SI - C2

Soft seated trunnion side entry ball valve, standard with gland packing (trunnion) - API 6D, 2 piece cast body, raised faced flanged ends, 600# class, reduced bore, WCB body, A105 ball, seat rings and 4140 stem w/ENP, devlon seat inserts, Viton AED O-ring, gear with handwheel, with sealant injection, standard Series.

EXAMPLE: 16 N - G R - RT 2 - F - 6 7 N - L - 6 - G - BE - C2

## Series N - without Gland

# Side Entry Metal Seated Trunnion Ball Valve with O-Ring Stem Seal

This **KTM** Virgo Series metal seated trunnion ball valve is designed and built to provide outstanding performance in your higher temperature applications. Ball and seat are hard faced with tungsten carbide or chrome carbide using an inhouse High Velocity Oxygen Fuel (HVOF) process for improved performance and increased life of the valve and then the ball and seal are mate-lapped through a proprietary process to provide tightness as per international standard like API 6D. This Series also incorporates multiple safety features such as anti-static devices, blowout-proof stem and fire safe gaskets to help you protect your people and processes.



- Body Configurations: 2 piece, 3 piece Forged
- Available Size: 2" to 36"
- Pressure Classes: ASME 150# to 1500#
- Featured Certification: API 6D
- Body Materials: Carbon Steel, Stainless Steel, Low Temp Carbon Steel, Duplex, Alloys
- Activation Options: Manual, Bare Stem, Gear, Hand Lever, Fully Automated
- Bore: Full, Reduced

## Product Selection Code - Series N - without Gland, Metal seated

|   | Size                       | Series | _ | Configuration | Construction | _ | End<br>Connection                            | Ratings                    | _ | Bore   | _ | . Pro-G                              | БОПУ                            | _                               | Ring / Stem                          | Coating<br>(Ball and Seat) | - | Seat Insert<br>(Ball Seal) | _ |                                 | (O-mig, Lipseal,<br>Gasket) | _ | Operator                   | _ | Other<br>(If Applicable)                     | - | Sub series |
|---|----------------------------|--------|---|---------------|--------------|---|--|----------------------------|---|--------|---|--------------------------------------|---------------------------------|---------------------------------|--------------------------------------|----------------------------|---|----------------------------|---|---------------------------------|-----------------------------|---|----------------------------|---|--|---|------------|
| 2<br>3<br>4<br>6<br>8<br>10<br>12<br>14<br>16<br>18 | 20<br>24<br>28<br>30<br>36 | M      |   | L             | R<br>F       |   | RF<br>RS<br>FF<br>FS<br>RT<br>BW<br>BP<br>HB | 1<br>2<br>3<br>5<br>6<br>9 |   | F<br>R |   | 1<br>8<br>6<br>5<br>4<br>3<br>9<br>A | D<br>E<br>F<br>G<br>M<br>N<br>Z | 1<br>8<br>2<br>7<br>P<br>3<br>A | Y<br>9<br>D<br>E<br>F<br>G<br>N<br>Z | C<br>T<br>Z                |   | N                          |   | 1<br>2<br>3<br>4<br>5<br>6<br>A | K<br>E<br>F<br>L<br>T<br>Z  |   | A<br>B<br>C<br>G<br>L<br>Z |   | SI<br>SE<br>BE<br>DP<br>NF<br>SD<br>MF<br>ZZ |   | F1<br>F2   |

#### **Series**

M Metal seated Trunnion Side Entry

#### Configuration

Standard (Trunnion) - API6D

#### Construction

- R Two Piece Forge
- Three Piece Forge

#### **End Connection**

- Flanged Raised Face Serrated
- **RS** Flanged Raised Face Smooth
- Flanged Flat Face Serrated
- Flanged Flat Face Smooth
- RT Flanged RTI
- **BW** Butt Weld
- Butt Weld with pup piece
- **HB** Hub connection
- **ZZ** Other than above

#### Ratings

- 150# 1
- 2 1500#
- 3 300#
- 6 600#
- 9 900#

#### Bore

- F Full
- R Reduced/ Regular

#### Body

- 1 A105
- 8 LF2
- 6 F316
- F316L 5
- 4 F304
- F304L 3
- F60 (Carbon Steel)

- Α F6A
- D Duplex F51
- Super Duplex F53
- F Super Duplex F55
- G Duplex F60
- Inconel 825
- Inconel 625
- Other than above

#### Ball / Seat Ring / Stem

- A105 / A105 / 4140
- LF2 / LF2 / 17-4 PH
- 316 / 316 / 17-4 PH
- 7 316 / 316 / Duplex
- Р 316 / 316 / Inconel
- 3 316 / 316 / XM-19
- F6A / F6A / 410
- Υ Duplex / 316 / 17-4 PH
- F60 (Carbon Steel)
- Duplex (4A or F51)
- Super Duplex (5A or F53)
- Super Duplex (6A or F55)
- Duplex F60
- Inconel (625 or CW6MC)
- Other than above

#### Coating (Ball and Seat Rings)

- Chrome Carbide
- Т Tungsten Carbide
- Other than above

#### Seat Insert (Ball Seal)

Not Applicable

#### Seals (O-ring\*, Lip Seal, Gasket)

- 1 HNBR
- HNBR 90 Durometer
- HNBR AED (90D)

- **HNBR Low Temp**
- FKM / Viton
- FKM AED / Viton AED
- FKM Low Temp
- FFPM
- FFKM K
- **EPDM** Ε
- **EPDM AED**
- Lip Seals (Material As Specified)
- PTFE sealing (No graphite) \*\*
- Other than above
- AED Orings mandatory for ASME Class 600 and
- Non Fire Safe sealing

#### Operator

- Α Actuator
- Bare Stem В
- $\mathbf{c}$ Gear with Chain Wheel
- Gear with Hand Wheel
- Lever/ Wrench 1
- Other than above

#### Other (If Applicable)

- Sealant Injection
- SE Stem Extension
- **Bonnet Extension**
- Double Piston Effect (Non-Relieving)
- Non Fire Safe
- Single Piston Effect (U/S); Double Piston Effect (D/S)
- Multiple Features eg., stem extension with DP seats
- **ZZ** Other than above

#### **Sub series**

- F1 Forging Series-India
- F2 Forging Series-Italy

**EXAMPLE:** R - RF 1 - R - D D T - N - 5 -M - L

Metal seated trunnion Side entry ball valve, standard configuration API 6D, 2 piece Forged, RF flanges, 150# class, reduced bore, duplex body, duplex ball and seat with tungsten carbide coating, duplex stem, Viton o rings, lever and with stem extension, forging series-India



**EXAMPLE:** M - L F - RF 6 - R -D C - N - L -

Metal seated trunnion Side entry ball valve, standard configuration API 6D, 3 piece forged, RF flanges, 600# class, reduced bore, LCB body, duplex ball and seat with chrome carbide coating, duplex stem, lip seal, gear with hand wheel with Bonnet extension, forging series-Italy

## Series N - with Gland

# Side Entry Metal Seated Trunnion Ball Valve with Adjustable Packing Gland Seal

This **KTM** Virgo Series metal seated trunnion ball valve is designed and built to provide outstanding performance in your higher-temperature applications. Ball and seat are hard faced with tungsten carbide or chrome carbide using an inhouse High Velocity Oxygen Fuel (HVOF) process for improved performance and increased life of the valve and then the ball and seal are mate-lapped through a proprietary process to provide tightness as per international standard like API 6D.



- Body Configuration: 2 Piece Cast
- Available Size: 2" to 36"
- Pressure Classes: ASME 150# to 1500#
- Featured Certification: API 6D
- Body Materials: Carbon Steel, Stainless Steel, Low Temp Carbon Steel, Duplex, Alloys
- Activation Options: Manual, Bare Stem, Gear, Hand Lever, Fully Automated
- Bore: Full, Reduced

## Product Selection Code - Series N with Gland, Metal seated

|   | Size                       | Series | _ | Configuration | Construction | _ | End<br>Connection                            | Ratings               | _ | Bore   | _ | 1  | БОДУ             | _                               | Ring / Stem                          | Coating<br>(Ball and Seat) | - | Seat Insert<br>(Ball Seal) | _ |  | (O-11119, Lipsedi,<br>Gasket) | _ | Operator                   | _ | Other<br>(If Applicable)                     | - | Sub series |
|---|----------------------------|--------|---|---------------|--------------|---|--|-----------------------|---|--------|---|--|------------------|---------------------------------|--------------------------------------|----------------------------|---|----------------------------|---|--|-------------------------------|---|----------------------------|---|--|---|------------|
| 2<br>3<br>4<br>6<br>8<br>10<br>12<br>14<br>16<br>18 | 20<br>24<br>28<br>30<br>36 | M      |   | G             | 2            |   | RF<br>RS<br>FF<br>FS<br>RT<br>BW<br>BP<br>HB | 1<br>2<br>3<br>6<br>9 |   | F<br>R |   | C<br>L<br>7<br>2<br>6<br>5<br>4<br>3<br>D<br>E | F<br>M<br>N<br>Z | 1<br>8<br>2<br>7<br>P<br>3<br>A | Y<br>9<br>D<br>E<br>F<br>G<br>N<br>Z | C<br>T<br>Z                |   | N                          |   | 1<br>2<br>3<br>4<br>5<br>6<br>A<br>K<br>E<br>F | L<br>7<br>T<br>Z              |   | A<br>B<br>C<br>G<br>L<br>Z |   | SI<br>SE<br>BE<br>DP<br>NF<br>SD<br>MF<br>ZZ |   | C2         |

#### **Series**

M Metal seated Trunnion Side Entry

#### Configuration

Standard with Gland Packing (Trunnion) -API 6D

#### Construction

Two Piece - Cast

#### **End Connection**

- RF Flanged Raised Face Serrated
- **RS** Flanged Raised Face Smooth
- Flanged Flat Face Serrated
- Flanged Flat Face Smooth
- RT Flanged RTJ
- **BW** Butt Weld
- **BP** Butt Weld with pup piece
- **HB** Hub connection
- **ZZ** Other than above

#### Ratings

- 150#
- 2 1500#
- 3 300#
- 6 600#
- 9 900#

#### Bore

- Full
- Reduced / Regular

#### Body

- WCB C
- L LCB
- 7 WCC
- 2 LCC 6 CF8M
- 5 CF3M
- 4 CF8
- 3 CF3
- D Duplex 4A
- Super Duplex 5A

- Super Duplex 6A
- Inconel Cu5MCuC
- Inconel CW6MC
- Other than above

#### Ball / Seat Ring / Stem

- A105 / A105 / 4140
- LF2 / LF2 / 17-4 PH
- 316 / 316 / 17-4 PH
- 316 / 316 / Duplex
- 316 / 316 / Inconel
- 316 / 316 / XM-19
- F6A / F6A / 410
- Duplex / 316 / 17-4 PH
- F60 (Carbon Steel)
- D Duplex (4A or F51)
- Super Duplex (5A or F53)
- Super Duplex (6A or F55)
- Duplex F60
- Inconel (625 or CW6MC)
- Other than above

#### Coating (Ball and Seat Rings)

- Chrome Carbide
- Tungsten Carbide
- Other than above

### Seat Insert (Ball Seal)

Not Applicable

## Seals (O-ring\*, Lip Seal, Gasket)

- 2 HNBR 90 Durometer HNBR AED (90D)
- **HNBR Low Temp**
- FKM / Viton
- FKM AED / Viton AED
- FKM Low Temp
- FFPM
- K FFKM
- **EPDM**

- EPDM AED
- Lip Seals (Material As Specified)
- PTFE sealing (No graphite) \*\*
- Other than above
- AED O-rings mandatory for ASME Class 600 and above
- Non Fire Safe sealing

#### Operator

- Actuator
- Bare Stem
- Gear with Chain Wheel
- Gear with Hand Wheel
- Lever / Wrench
- Other than above

#### Other (If Applicable)

- Sealant Injection
- **SE** Stem Extension
- **BE** Bonnet Extension
- Double Piston Effect (Non Relieving)
- Non Fire Safe
- Single Piston Effect (U/S); Double Piston Effect(D/S)
- Multiple Features e.g. stem extension with DP seats
- **ZZ** Other than above

#### Sub series

C2 Standard Series

**EXAMPLE:** 2 - RF 1 - R - D D T - N - 5 -M - G

Metal seated trunnion side entry ball valve, standard configuration API 6D, 2 piece cast, RF flanges, 150# class, reduced bore, duplex body, duplex ball and seat with tungsten carbide coating, duplex stem, Viton o rings, lever and with stem extension, standard series.

**EXAMPLE:** D C - N - L -M - G 2 - RF 6 -R -

## **Series EL**

# Top Entry Soft Seated Trunnion Ball Valve with O-ring Stem Seal

**KTM** Virgo Series EL top entry soft seated ball valves are designed to provide extended operation in many demanding processes. However, should maintenance be required, Series EL helps you simplify maintenance and reduce your downtime with inline field repairability. Series EL also incorporates multiple safety features such as anti-static devices, blowout-proof stem, and fire safe gaskets to help you protect your people and processes.



- Body Configuration: 1 Piece Cast
- Available Size: 4" to 24"
- Pressure Classes: ASME 150# to 1500#
- Featured Certification: API 6D
- Body Materials: Carbon Steel, Stainless Steel, Low Temp Carbon Steel, Duplex, Alloys
- Activation Options: Manual, Bare Stem, Gear, Hand Lever, Fully Automated
- Bore: Full, Reduced

## Product Selection Code - Series EL

|   | Size           | Series | _ | Configuration | Construction | _ | End<br>Connection                            | Ratings                    | - | Bore   | _ |  | ропу             |   | Ring / Stem | Coating<br>(Ball and Seat) | _ | Seat Insert<br>(Ball Seal) | _ | Seals                           | (O-mig, Lipseal,<br>Gasket)     | _ | Operator                   | _ | Other<br>(If Applicable)                     | - | Sub series |
|---|----------------|--------|---|---------------|--------------|---|--|----------------------------|---|--------|---|--|------------------|---|-------------|----------------------------|---|----------------------------|---|---------------------------------|---------------------------------|---|----------------------------|---|--|---|------------|
| 4<br>6<br>8<br>10<br>12<br>14<br>16<br>18 | 20<br>22<br>24 | E      |   | L             | 1            |   | RF<br>RS<br>FF<br>FS<br>RT<br>BW<br>BP<br>ZZ | 1<br>2<br>3<br>5<br>6<br>9 |   | F<br>R |   | C<br>L<br>7<br>2<br>6<br>5<br>4<br>3<br>D<br>E | F<br>M<br>N<br>Z | 1<br>8<br>L<br>6<br>2<br>7<br>P<br>5<br>3<br>4<br>A | UY9DEFGMNZ  | 1<br>2<br>3<br>N<br>Z      |   | G<br>L<br>P<br>E<br>V<br>Z |   | 1<br>2<br>3<br>4<br>5<br>6<br>7 | A<br>K<br>E<br>F<br>L<br>T<br>Z |   | A<br>B<br>C<br>G<br>L<br>Z |   | SI<br>SE<br>BE<br>DP<br>NF<br>SD<br>MF<br>ZZ |   | C2         |

#### **Series**

E Soft seated Trunnion Top Entry

#### Configuration

Standard (Trunnion) - API6D

#### Construction

1 One Piece - Cast

#### **End Connection**

- RF Flanged Raised Face Serrated
- Flanged Raised Face Smooth
- FF Flanged Flat Face Serrated
- Flanged Flat Face Smooth FS
- RT Flanged RTJ
- **BW** Butt Weld
- Butt Weld with pup piece
- **ZZ** Other than above

#### Ratings

- 150# 1
- 2 1500#
- 300# 3
- 6 600#
- 900# 9

#### **Bore**

- F Full
- Reduced/Regular

#### **Body**

- C **WCB**
- LCB L
- WCC 7
- ICC 2
- CF8M 6
- 5 CF3M
- 4 CF8
- 3 CF3
- D Duplex 4A
- Super Duplex 5A Ε
- Super Duplex 6A

- Inconel Cu5MCuC
- Ν Inconel CW6MC
- Other than above

#### Ball / Seat Ring / Stem

- A105 / A105 / 4140
- LF2 / LF2 / 17-4 PH
- LF2 / LF2 / LF2
- 316 | 316 | 316
- 316 / 316 / 17-4 PH
- 316 / 316 / Duplex
- 316 / 316 / Inconel
- 5 316L / 316L / 316L
- 3 316 / 316 / XM-19
- 304 | 304 | 304
- F6A / F6A / 410
- Duplex / 316 / 316
- Duplex / 316 / 17-4 PH
- F60 (Carbon Steel)
- Duplex (4A or F51)
- Super Duplex (5A or F53)
- Super Duplex (6A or F55)
- G Duplex F60
- Inconel (825 or Cu5MCuC)
- Inconel (625 or CW6MC)
- Other than above

#### **Coating (Ball and Seat Rings)**

- ENP 1 mil (25 micron)\*
- ENP 2 mil (50 micron)\*
- ENP 3 mil (75 micron)\*
- Not Applicable
- Other than above
- Also from stem, if in Carbon steel material

#### Seat Insert (Ball Seal)

- G RTFE
- Devlon L
- PFFK
- PCTFE (Kel F) F
- Viton

#### **Z** Other than above

#### Seals (O-ring\*, Lip Seal, Gasket)

- HNBR
- 2 HNBR 90 Durometer
- 3 HNBR AED (90D)
- **HNBR Low Temp**
- FKM / Viton
- FKM AED / Viton AED
- FKM Low Temp 7
- FEPM Α
- FFKM
- FPDM F
- **EPDM AED**
- Lip Seals (Material As Specified)
- PTFE sealing (No graphite) \*\*
- Other than above
- AED Orings mandatory for ASME Class 600 and above
- Non Fire Safe sealing

#### Operator

- Α Actuator
- Bare Stem В
- Gear with Chain Wheel C
- Gear with Hand Wheel
- Lever/ Wrench
- Other than above

#### Other (If Applicable)

- SI Sealant Injection
- SE Stem Extension
- **BE** Bonnet Extension
- Double Piston Effect (Non-Relieving)
- Single Piston Effect (U/S); Double Piston Effect (D/S)
- Multiple Features eg., stem extension with DP seats
- **ZZ** Other than above

### Sub series

**C2** Standard Series

**EXAMPLE:** RT 9 - F -C 1 N - L - 1 -

## **Series UL**

# Top Entry Metal Seated Trunnion Ball Valve with O-Ring Stem Seal

**KTM** Virgo Series UL top entry metal seated ball valve combines the high temperature handling capabilities of a metal seated valve and the straightforward maintenance capabilities of a top entry valve into one package. Ball and seat are hard faced with tungsten carbide or chrome carbide using an inhouse High Velocity Oxygen Fuel (HVOF) process for improved performance and increased life of the valve and then the ball and seal are mate-lapped through a proprietary process to provide tightness as per international standard like API 6D.



- Body Configuration: 1 Piece Cast
- Available Size: 4" to 24"
- Pressure Classes: ASME 150# to 1500#
- Featured Certification: API 6D
- Body Materials: Carbon Steel, Stainless Steel, Low Temp Carbon Steel, Duplex, Alloys
- Activation Options: Manual, Bare Stem, Gear, Hand Lever, Fully Automated
- Bore: Full, Reduced

## Product Selection Code - Series UL

|   | Size           | Series | _ | Configuration | Construction | _ | End<br>Connection                            | Ratings                    | - | Bore   | _ | 1  | Боду             | _                               | Ring / Stem     | Coating<br>(Ball and Seat) | - | Seat Insert<br>(Ball Seal) | _ |                                 | (O-ring, Lipseal,<br>Gasket)    | _ | Operator                   | _ | Other<br>(If Applicable)                     | - | Sub series |
|---|----------------|--------|---|---------------|--------------|---|--|----------------------------|---|--------|---|--|------------------|---------------------------------|-----------------|----------------------------|---|----------------------------|---|---------------------------------|---------------------------------|---|----------------------------|---|--|---|------------|
| 4<br>6<br>8<br>10<br>12<br>14<br>16<br>18 | 20<br>22<br>24 | U      |   | L             | 1            |   | RF<br>RS<br>FF<br>FS<br>RT<br>BW<br>BP<br>ZZ | 1<br>2<br>3<br>5<br>6<br>9 |   | F<br>R |   | C<br>L<br>7<br>2<br>6<br>5<br>4<br>3<br>D<br>E | F<br>M<br>N<br>Z | 1<br>8<br>2<br>7<br>P<br>3<br>A | Y 9 D E F G N Z | C<br>T<br>Z                |   | N                          |   | 1<br>2<br>3<br>4<br>5<br>6<br>7 | A<br>K<br>E<br>F<br>L<br>T<br>Z |   | A<br>B<br>C<br>G<br>L<br>Z |   | SI<br>SE<br>BE<br>DP<br>NF<br>SD<br>MF<br>ZZ |   | C2         |

#### **Series**

U Metal seated Trunnion Top Entry

#### Configuration

Standard (Trunnion) - API6D

#### Construction

1 One Piece - Cast

#### **End Connection**

- RF Flanged Raised Face Serrated
- Flanged Raised Face Smooth
- FF Flanged Flat Face Serrated
- FS Flanged Flat Face Smooth
- RT Flanged RTJ
- **BW** Butt Weld
- Butt Weld with pup piece
- **ZZ** Other than above

#### Ratings

- 150# 1
- 1500# 2
- 300# 3
- 6 600#
- 900# 9

#### **Bore**

- F Full
- R Reduced/Regular

#### **Body**

- C **WCB**
- LCB L
- 7 WCC
- 2 ICC
- CF8M 6
- 5 CF3M CF8

4

- 3 CF3
- D Duplex 4A
- Super Duplex 5A
- Super Duplex 6A
- Inconel Cu5MCuC
- Inconel CW6MC
- Z Other than above

#### Ball / Seat Ring / Stem

- A105 / A105 / 4140
- LF2 / LF2 / 17-4 PH
- 2 316 / 316 / 17-4 PH
- 7 316 / 316 / Duplex
- 316 / 316 / Inconel
- 3 316 / 316 / XM-19
- F6A / F6A / 410
- Duplex / 316 / 17-4 PH
- F60 (Carbon Steel)
- Duplex (4A or F51)
- Super Duplex (5A or F53)
- Super Duplex (6A or F55)
- Duplex F60
- Inconel (625 or CW6MC)
- Other than above

#### Coating (Ball and Seat Rings)

- Chrome Carbide
- Т Tungsten Carbide
- Other than above

#### Seat Insert (Ball Seal)

Not Applicable

### Seals (O-ring\*, Lip Seal, Gasket)

- HNBR
- 2 HNBR 90 Durometer
- HNBR AED (90D)
- **HNBR Low Temp**

- 5 FKM / Viton
- FKM AED / Viton AED
- FKM Low Temp
- FFPM Α
- FFKM K
- Ε **EPDM**
- **EPDM AED**
- Lip Seals (Material As Specified)
- Т PTFE sealing (No graphite) \*\*
- Z Other than above
- AED Orings mandatory for ASME Class 600 and above
- Non Fire Safe sealing

#### Operator

- Α Actuator
- Bare Stem B
- Gear with Chain Wheel C
- Gear with Hand Wheel
- Lever / Wrench
- Other than above

#### Other (If Applicable)

- Sealant Injection
- Stem Extension
- DP Double Piston Effect (Non Relieving)
- Bonnet Extension BE
- Non Fire Safe NF
- Single Piston Effect (U/S); Double Piston Effect (D/S)
- Multiple Features e.g. stem extension with DP seats
- **ZZ** Other than above

#### **Sub series**

C2 Standard Series







1





C

1

T - N - 6 -







## **Reliable Products at a Competitive Price**

Emerson's investment in superior manufacturing equipment, an ongoing commitment to keep employees well-trained, and the quest for upper quartile performance are just a few items that drive our mission for the highest in-class quality. At the same time, our global supply chain and manufacturing allow us to supply products at very competitive prices when compared to other high-quality valve manufacturers.

## **Expert Project Management**

**KTM** Virgo Series Ball valves have been supplied to over than 2300 projects around the globe, both large and small. We help our customers maintain project certainty by pre-sale design collaboration, a structured project execution process and maintaining flexibility throughout the manufacturing process. The result is a responsive supplier that supports you throughout the process and meets the promised delivery dates.

## **Single Point Accountability**

Emerson owns the complete process from design, manufacturing, assembly, automation, proof testing, integration, and lifecycle coverage. Emerson goes to great lengths to maintain full process accountability that only a few industry-leading manufacturers can provide. This includes having our own in-house foundry, which enables Emerson to uphold the highest quality standards on all **KTM** Virgo Series products.

## **Local Support and a Global Presence**

Our vast network of sales offices and Local Business Partners (LBPs) are available to support our customers around the globe. We provide our customers superior pre- and post-sales support, local inventory, as well as a comprehensive range of other services.

## Safe, Proven Products

We are committed to delivering quality products that meet or exceed our customers' expectations. This commitment starts with thorough testing of our products to ensure they comply with the latest standards and maintain the highest safety ratings. These products are then certified by respected third party organizations. Our commitment is backed by years of experience in many of the most demanding applications around the globe. We have supplied over 1 million valves to more than 150 of the world's leading EPCs, OEMs, and end users and they keep coming back to Emerson over and over.

For more information about KTM Virgo Series, contact your local Emerson sales office or Emerson Automation Solutions representative.

#### KTM

#### Emerson Electric Co. **Global Headquarters**

8000 West Florissant Avenue St. Louis, Missouri, 63136 **United States** T +1 314 679 8984 ContactUs@Emerson.com Emerson.com/FinalControl

Q Emerson.com

Facebook.com/EmersonAutomationSolutions

LinkedIn.com/company/Emerson-Automation-Solutions

Twitter.com/EMR-Automation

Final Control North America

Marshall town

301 South 1st Avenue Marshalltown, Iowa, 50158 **United States** 

T+16417543011

T +1 281 477 4100

Houston

McKinney

**United States** 

**United States** 

T +1 800 558 5853

McKinney, Texas, 75070

19200 Northwest Freeway

Houston, Texas, 77065

Stafford 3950 Greenbriar Drive Stafford, Texas, 77477 United States T +1 281 274 4400

**Emerson Automation Solutions** 3200 Emerson Way World Area Headquarters

**Asia Pacific** 

1 Pandan Crescent Singapore 128461 T+65 6777 8211

Europe

Neuhofstrasse 19a P.O. Box 1046 CH 6340 Baar, Switzerland T+41 41 768 6111

Latin America

1300 Concord Terrace Suite 400 Sunrise, Florida 33323, **United States** T+1 954 846 5030

Middle East & Africa

Emerson FZE P.O. Box 17033, Jebel Ali Free Zone - South 2, Dubai, United Arab Emirates T+971 4 8118100

©2018 Emerson Automation Solutions. All rights reserved.

 $\textbf{KTM}\ Virgo\ is\ a\ mark\ owned\ by\ one\ of\ the\ companies\ in\ the\ Emerson\ Automation\ Solutions\ business\ unit\ of\ Emerson\ Electric\ Co.\ The\ Emerson\ logo\ is\ and\ solution\ Solution\ business\ unit\ of\ Emerson\ Electric\ Co.\ The\ Emerson\ logo\ is\ and\ solution\ sol$ a trade mark and service mark of Emerson Electric Co. All other marks are property of their respective owners.

The contents of this publication are presented for information purposes only, and while effort has been made to ensure their accuracy, they are not to be construed as warranties or guarantees, express or implied, regarding the products or services described herein or their use or applicability. All sales are governed by our terms and conditions, which are available on request. We reserve the right to modify or improve the designs or specifications of our products at any time without notice. Responsibility for proper selection, use and maintenance of any product or service remains solely with the purchaser and end user. VCPBR-09652-EN 20/02

