Fisher™ CVX Steam Conditioning Valve

The Fisher CVX Steam Conditioning Valve is designed to handle the moderate to severe applications in today's cycling power plants as well as provide precise pressure and temperature control for process applications. The CVX incorporates over 30 years of steam conditioning experience and product development. The valve body is designed with the latest finite element analysis (FEA) and computational fluid dynamics (CFD) tools to optimize performance and reliability for demanding steam systems.

The CVX valve design provides an exceptional combination of performance and maintainability. The simplified trim configuration is thermally compensated to handle rapid changes in temperatures, as expected during a turbine trip, without any sticking or binding.

Water atomization and vaporization are key elements in any steam conditioning application. The CVX design incorporates a spraywater manifold of variable geometry AF nozzles that produce an optimized spray pattern over a wide operating range. These nozzles are strategically placed to achieve optimal mixing and quick vaporization at all flowing conditions. Years of research in spray atomization and vaporization were key to optimizing the water injection system. Extensive use of CFD analysis, in addition to field performance feedback, was used to validate spray system enhancements.

Features

- Total Steam Control-- Combines pressure and temperature control in a single valve.
- Full Pressure Drop Capability-- Rugged cage-guided design enables handling of full pressure drop of main steam.
- Forged Valve Body-- FEA designed valve body can handle the most demanding applications without thermal stress problems.



- High Temperature Capability with Available Class V Shutoff-- Use of the Fisher Bore Seal trim gives capability of Class V shutoff up to 621°C (1150°F). This unique balanced trim is field-proven. See figure 3
- Thermally Compensated Trim-- The cage is nitrided for maximum life and is allowed to grow during thermally induced excursions. The plug is continuously guided and employs cobalt-based overlays for guide bands and tight metal-to-metal shutoff against the seat.
- Easy Maintenance Seat Ring-- Welded design provides Class V shutoff and long life. Deep Alloy 6 overlay can be refinished multiple times to maintain tight shutoff. Optional bolted seat rings and clamped cartridge trim are also available.





85.1:CVX February 2020

- Spiral-Wound Gaskets for Excellent Bonnet Sealing Under All Service Conditions-- Premium gaskets provided with N07750 windings and graphite filler material.
- Precise Spraywater Injection -- CFD designed spray manifold determines water injection point and insertion depth to maximize mixing and quick vaporization.
- **High Turndown--** Standard trim control rangeability is 50:1. Special construction can provide up to 75:1 turndown.
- Quick Stroking Actuation-- High performance pneumatic piston actuators with FIELDVUE™ digital valve controllers can achieve full stroke in less than 2 seconds while still maintaining highly accurate step response. Optimized digital valve controllers are available when high stroke speeds are required. Contact your Emerson sales office for assistance.
- Performance Diagnostics-- With the self-diagnostic capability, questions can be answered about a valve's performance, without pulling the valve from the line. The present valve/actuator signature (seat load, friction, etc.) can be compared against previously stored signatures to discover performance changes before they cause process control problems.
- More compact body and trim profile, creating a lighter valve that requires less support without compromising structural integrity

Options

- Startup Trim-- Protects the working trim and machined surfaces of the valve body during steam blow.
- Hydro-Plug-- Provides a convenient way to establish hydrotest boundaries associated with using a split pressure class valve.
- Split Functionality-- When piping dictates, the CVX valve can be provided as separate components allowing the pressure control in the valve body and separate temperature reduction downstream in a steam cooler.
- Commissioning Service-- Proper installation of flushing trim and hydro-plug fixtures, along with reassembly and calibration of turbine bypass valves, is critical for the valves to be ready for service when needed. Let skilled Emerson Automation Solutions technicians take care of this vital commissioning service to protect this very important plant asset.
- Diagnostic Services-- The Emerson Automation Solutions Diagnostic Services Group delivers world class services and innovative technologies for top performance of critical service valves and other production assets.
- Enhanced low noise diffuser technology-- Helps eliminate noise generated by recirculated and expanded flow
- Seat ring diffusers -- incorporate bolted or clamped seat ring with diffuser technology for easy maintenance.

Table 1. Physical Specifications

End Connection Sizes⁽¹⁾

■ Inlet: NPS 4 - 24 ■ Outlet: NPS 8 - 60

End Connection Types

■ Buttweld (all sizes)

■ Raised Face Flanges (all sizes)

■ Ring Type Joint Flanges (all sizes)

Configuration

Angle Pattern (Flow Down)

Valve Body Ratings⁽²⁾⁽⁴⁾

See table 2

Maximum Pressure Drop⁽¹⁾

Valve bodies and trim capable of full ASME rated pressure drops

Flow Characteristics(3)

Linear

Flow Direction

Linear: Flow Down

Port Diameter and Maximum Travel

See table 2

Bonnet Type

Bolted

Shutoff Classifications per ANSI/FCI 70-2 and IEC 60534-4

- Class V (standard)
- Class IV (optional)

1. Standard end connection sizes. Contact your Emerson sales office for additional options.
2. Not all valve sizes are available in all pressure ratings.
3. Contact your Emerson sales office for special characterized cages.
4. Intermediate classes above CL2500 available upon request. PN pressure ratings available per pressure requirements of EN1092-1. Contact your Emerson sales office for additional options.

Table 2. Port Diameter and Maximum Travel Offerings for Fisher CVX Trim⁽¹⁾⁽²⁾

SEAT RING TYPE	INLET PRESSURE RATING	PORT DIAMETER		MAXIMUM TRAVEL		MAXIMUM CAPACITY ⁽¹⁾	
		mm	Inches	mm	Inches	C _v	X _t
Welded Seat	CL150 to CL2500	120	4.70	89	3.5	373	0.65
		159	6.25	102	4	544	0.65
		194	7.62	146	5.75	960	0.65
		234	9.20	178	7	1412	0.65
	CL150 to CL1500	285	11.20	203	8	2078	0.65
		349	13.75	267	10.5	3208	0.65
	CL150 to CL900	424	16.70	318	12.5	4627	0.65
Bolted Seat	CL150 to CL2500	87	3.44	70	2.75	200	0.65
		120	4.70	89	3.5	373	0.65
		159	6.25	102	4	544	0.65
		194	7.62	146	5.75	960	0.65
	CL150 to CL1500	234	9.20	178	7	1412	0.65
		285	11.20	203	8	2078	0.65
	CL150 to CL900	349	13.75	267	10.5	3208	0.65
		424	16.70	318	12.5	4627	0.65

85.1:CVX February 2020

Table 3. Material Specifications

Body/Bonnet

- SA105 (Carbon Steel)
- SA182 Grade F22 (2.25 Cr-1 Mo)
- SA182 Grade F91 (9 Cr-1 Mo-V)
- SA182 Grade F92 (9 Cr-2 W-V)

Bonnet Bolting

- SA105 Valve Body SA193 Grade B7 up to 427°C (800°F)
- SA182 Grade F22 Valve Body — SA193 Grade B16 up to 524°C (975°F), N07718 above 524°C (975°F) to maximum of

566°C (1050°F)

- SA182 Grade F91 or F92 Valve Body
- -N07718 up to 621° C (1150° F)

Control Plug

- 2.25 Cr-1 Mo with Alloy 6 quiding and seating surfaces⁽¹⁾
- 9 Cr-1 Mo-V with Alloy 6 guiding and seating surfaces⁽²⁾

Stem

- SA479 Type S20910
- N07718 stems

Cage

- 2.25 Cr-1 Mo Nitrided⁽¹⁾
- 9 Cr-1 Mo-V Nitrided⁽²⁾

Welded Seat (standard)

- SA105 Valve Body -- Carbon Steel with Alloy 6 Seating Surface
- SA182 Grade F22 Valve Body -- 2.25 Cr-1 Mo with Alloy 6 Seating Surface
- SÁ182 Grade F91 Valve Body -- 9 Cr-1 Mo-V with Alloy 6 Seating Surface

Bolted Seat (optional)

- 2.25 Cr-1 Mo with Alloy 6 seating surface up to 482°C (900°F)
- N06625 with Alloy 6 seating surface up to 593°C (1100°F)
- N07718 with Alloy 6 seating surface up to 593°C (1100°F)

Clamped Seat/Clamped Seat and Diffuser (optional)

- 2.25 Cr-1 Mo with Alloy 6 seating surface⁽¹⁾
- 9 Cr-1 Mo-V with Alloy 6 seating surface⁽²⁾

Welded Diffuser

- Carbon Steel 2.25 Cr-1 Mo
- 9 Cr-1 Mo-V 9 Cr-2 W-V

Bolted Diffuser

■ 2.25 Cr-1 Mo ■ 9 Cr-1 Mo-V

Piston Rings

Alloy 6 with N07750 Expander

Bore Seal

N07718

Gaskets

N07750/Graphite

Packing

Graphite/Flexible Graphite

Nozzles

- S41000 SST
- N07718

^{1.} For use with SA105 or F22 valve body. 2. For use with F91 valve body.

Figure 1. Fisher CVX




Figure 2. Fisher CVX with Clamped Trim

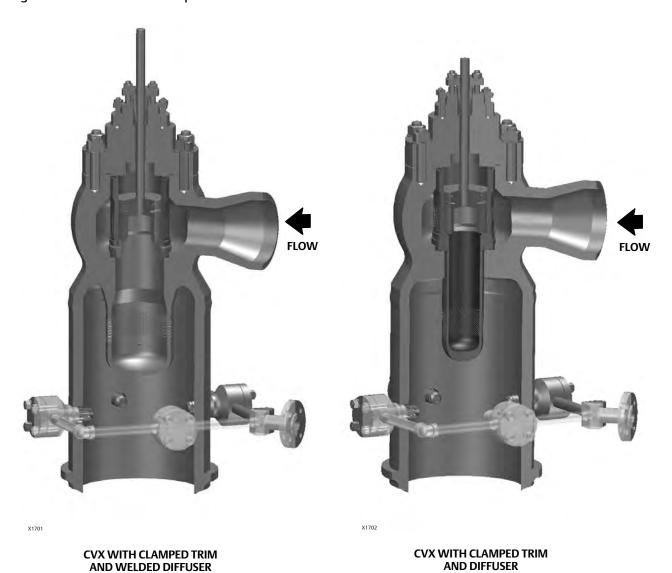
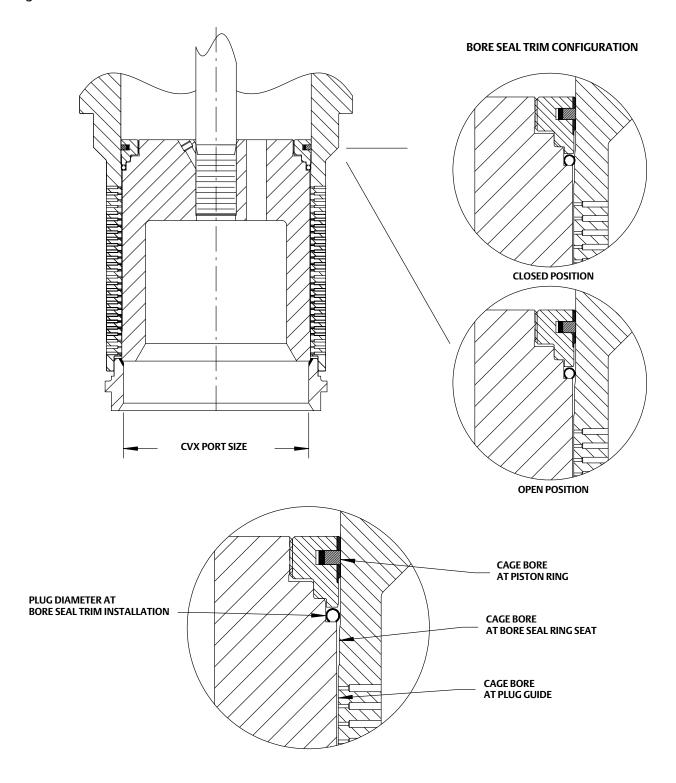


Figure 3. Fisher CVX Bore Seal Trim in Closed Position



Ordering Information

Application Information

When ordering, specify:

- 1. Steam Flow, PPH (Inlet/Outlet)
- 2. Inlet Pressure, PSIA
- 3. Outlet Pressure, PSIA

- 4. Inlet Temperature, °F
- 5. Outlet Temperature, °F
- 6. Water Pressure, PSIA
- 7. Water Temperature, °F
- 8. Required Noise Level, dBA
- 9. Pipeline Size, inches (Inlet/Outlet)
- 10. Turndown Required

Neither Emerson, Emerson Automation Solutions, nor any of their affiliated entities assumes responsibility for the selection, use or maintenance of any product. Responsibility for proper selection, use, and maintenance of any product remains solely with the purchaser and end user.

Fisher is a mark owned by one of the companies in the Emerson Automation Solutions business division of Emerson Electric Co. Emerson Automation Solutions, Emerson, and the Emerson logo are trademarks and service marks of Emerson Electric Co. All other marks are the property of their respective owners.

The contents of this publication are presented for informational purposes only, and while every effort has been made to ensure their accuracy, they are not to be construed as warranties or guarantees, express or implied, regarding the products or services described herein or their use or applicability. All sales are governed by our terms and conditions, which are available upon request. We reserve the right to modify or improve the designs or specifications of such products at any time without notice.

Emerson Automation Solutions Marshalltown, Iowa 50158 USA Sorocaba, 18087 Brazil Cernay 68700 France Dubai, United Arab Emirates Singapore 128461 Singapore

www.Fisher.com

