

spirax sarco

BSA3HP Bellows Sealed High Pressure Stop Valve

Description

The BSA3HP is a carbon steel bodied, high pressure in-line nonthrottling stop valve with multi-ply bellows. Balanced and unbalanced options are available. These valves are rated to EN 1092 PN100 or ASME class 600 for use with both saturated and superheated steam applications and a range of other industrial gases and fluids.

Range and options

Size	Unbal	anced	Balanced		
Size	PN100	Class 600	PN100	Class 600	
DN15 - DN50	•	•			
DN65 - DN100	•	•	•	•	

Standards

The product fully complies with the requirements of the European required.

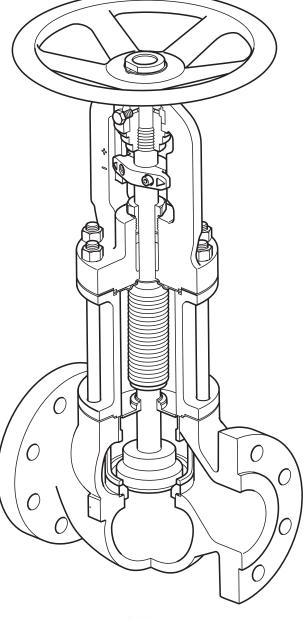
Certification

The BSA3HP is available with certification to EN 10204 3.1.

Note: All certification/inspection requirements must be stated at the time of order placement.

Size and pipe connection

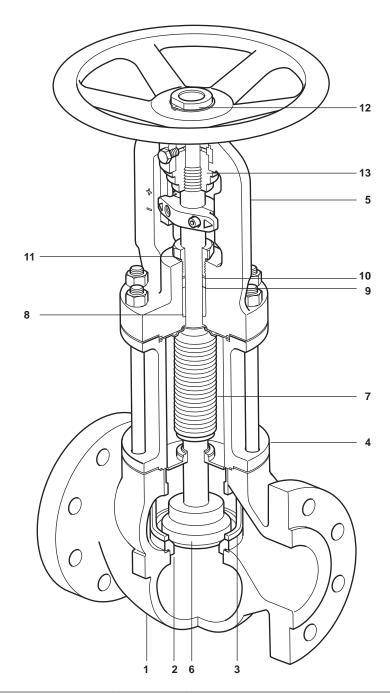
DN15, DN20, DN25, DN32, DN40, DN50, DN65, DN80 and DN100. Flanged EN 1092 PN100 and ½", ¾", 1", 1¼", 1½", 2", 2½", 3" and 4". Flanged ASME class 600



DN100 ASME Class 600 BSA3HP shown

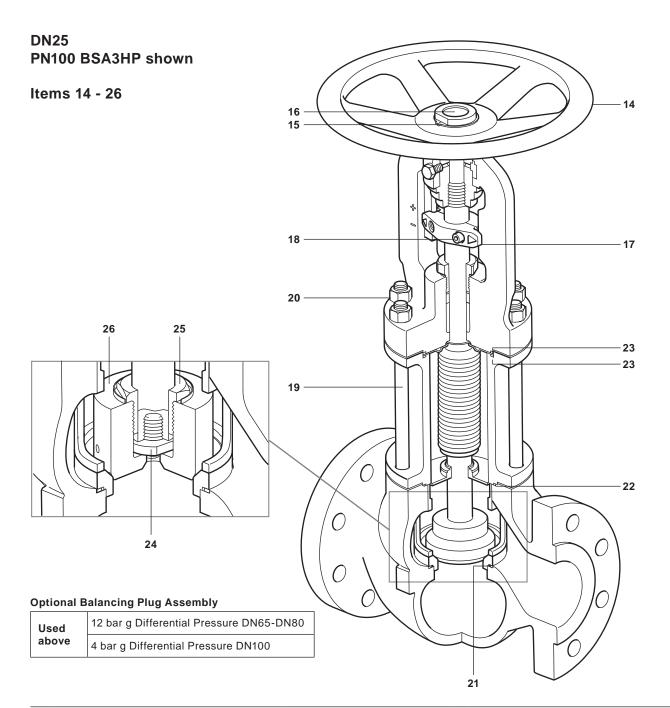
DN25 PN100 BSA3HP shown

Items 1 - 13

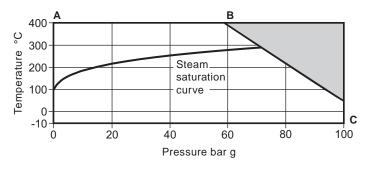


Materials

No.	Part	Material	
1	Body	Carbon steel	1.0619+N / SA-216 WCB
2	Seat	Stainless steel	1.4057
3	Support cage	Stainless steel	1.4408 / A351CF8M
4	Bellows housing	Carbon steel	1.0619+N / SA-216 WCB
5	Bonnet	Carbon steel	1.0619+N / SA-216 WCB
6	Plug	Stainless steel	1.4021
7	Stem and bellows assembly	Stainless steel	1.4571 / 1.4301 / 1.4307 / ASTM A276 316L
8	Stem guide	Stainless steel alloy	UNS S21800
9	Graphite ring	Graphite	
10	Gland ring	Stainless steel	1.4301 / ASTM 304
11	Gland nut	Steel	1.0715 / 230M07
12	Bonnet bush	Steel	1.0715 / 230M07
13	Thrust washer	Steel	1.1231 / C67S



	Material	Part	No.
1.0111 / P245NB	Steel	Hand wheel	14
1.1231 / C67S	Carbon steel	Circlip	15
1.0330/CR4	Mild steel	Core plug	16
ASTM A351 CF8	Stainless steel	Stem coupling	17
ASTM 304/A2-70	Stainless steel	Socket head screw	18
ASTM A193 B7	Alloy steel	Studs	19
ASTM A194 2H	Alloy steel	Nuts	20
1.4401 / 316L	Graphite and stainless steel	Gaskets	21 22 23
1.4057 / ASTM A276 431	Stainless steel	Stem plug	24
1.4305 / ASTM A582 303	Stainless steel	Nut retainer	25
1.4021	Stainless steel	Balanced plug	26



A-B-C PN100

Body design condition	PN100
PMA Maximum allowable pressure	100 bar g @ 50 °C
TMA Maximum allowable temperature	400 °C @ 59.5 bar g
Minimum allowable temperature	-10 °C
PMO Maximum operating pressure for saturated steam service	70.5 bar g @ 287.3 °C
TMO Maximum operating temperature	400 °C @ 59.5 bar g
Minimum operating temperature	-10 °C
Designed for a maximum cold hydraulic test pressure of:	150 bar g

The product **must not** be used in this region or

beyond the parameter of

the PMA or TMA of the

relative end connection.

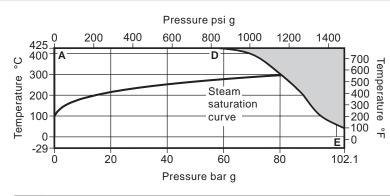
The product must not

be used in this region or

beyond the parameter of

the PMA or TMA of the

relative end connection.



A-D-E Class 600

Body design condition		Class 600
PMA Maximum allowable pressure	102.1 bar g @ 38 °C	1 481psi g @ 100 °F
TMA Maximum allowable temperature	425 °C @ 57.5 bar g	797 °F @ 834 psi g
Minimum allowable temperature	-29 °C	-20 °F
PMO Maximum operating pressure for saturated steam service	79.8 bar g @ 295.8 °C	1156 psi g @ 564.4 °F
TMO Maximum operating temperature	425 °C @ 57.5 bar g	797 °F @ 834 psi g
Minimum operating temperature	-29 °C	-20 °F
Designed for a maximum cold hydraulic test pr	essure of: 154 bar g	2233 psi g

Seat leakage

Plug to seat shut-off conforms to EN 12266-1 Rate A leakage.

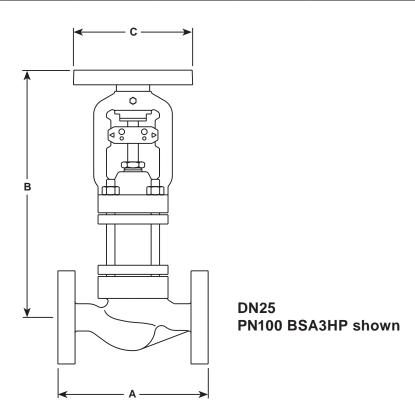
Ky values

Si	ze	DN15 (½")	DN20 (¾")	DN25 (1")	DN32 (1¼")	DN40 (1½")	DN50 (2")	DN65 (2½")	DN80 (3")	DN100 (4")
K	(v	3.1	7.6	8.6	24	28	36.8	80	86	134

For conversion: $C_V (UK) = K_V \times 0.963$ $C_V (US) = K_V \times 1.156$

Dimensions/weights (approximate) in mm and kg

		A	В	СØ	Weight				
Size	PN100	Class 600			PN ⁻	100	Class	Class 600	
					Unbalanced	Balanced	Unbalanced	Balanced	
DN15	210	203	382	150	12.0		12.5		
DN20	230	206	384	150	14.5		15.0		
DN25	230	210	380	150	16.5		17.0		
DN32	260	251	485	250	31.0		31.0		
DN40	260	251	485	250	32.0		32.0		
DN50	300	286	480	250	38.0		37.0		
DN65	340	311	670	300	90.0	90.0	88.0	88.0	
DN80	380	337	670	300	92.0	92.0	90.0	90.0	
DN100	430	394	734	400	129.0	129.0	127.0	129.0	



Safety information, installation and maintenance

For full details see the Installation and Maintenance Instructions (IM-P184-17) supplied with the product.

Disposal: These products are recyclable. No ecological hazard is anticipated with the disposal of these products, providing due care is taken

How to order

Example: : 1 off DN25 Spirax Sarco type BSA3HP bellows sealed high pressure stop valve, flanged ASME 600.

Note: Should the differential pressure exceed those listed against the respective sizes in the table below, then please ensure balancing discs are specified for use in the valves (see illustration on page 6).

Size	DN65	DN80	DN100
Differential pressure (bar g)	12	12	4

Spare parts

The spare parts available are detailed below. No other parts are supplied as spares.

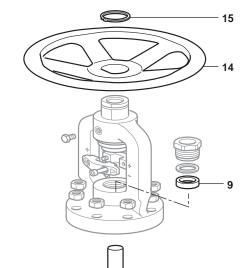
Available spares

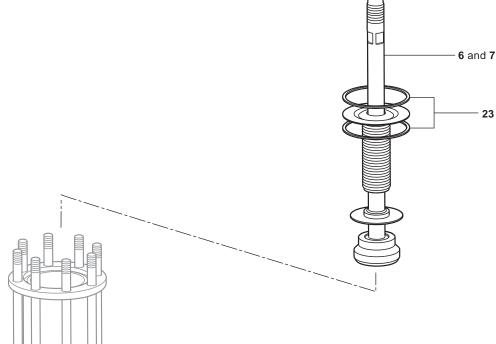
Seat/body/bonnet gaskets and graphite ring	9, 21, 2	2 and 23 (2 off)
Seat, plug, stem and bellows assembly (Gaskets not inclu	ıded)	2, 6 and 7
Hand wheel and circlip		14 and 15

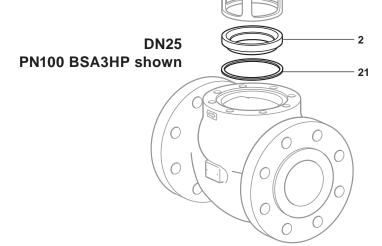
How to order spares

Always order spares by using the description given in 'Available spares' and state the size and type of stop valve (balanced or unbalanced).

Example: 1 - Seat, plug, stem and bellows assembly for an unbalanced DN15 Spirax Sarco BSA3HP bellows sealed high pressure stop valve having EN1092 PN100 connections.







22