Job Name	Contractor
Job Location	Approval
Engineer	Contractor's P.O. No.
Approval	Representative

# LEAD FREE\*

# Series LFN223F/LFN223FS

# Flanged Super Capacity Water Pressure Reducing Valves\*\*

#### Sizes: 3"

Series LFN223F and LFN223FS Super Capacity Water Pressure Reducing Valves are designed to reduce incoming water pressure to a sensible level to protect plumbing system components and reduce water consumption. This series is suitable for water supply pressures up to 175psi (12.1 bar) and may be adjusted from 25 – 75psi (172 – 517 kPa). The standard setting is 50psi (345 kPa). Series LFN223F features an enlarged diaphragm, spring cage and seat orifice for super capacity performance. These valves also contain a semibalanced piston feature to assure rapid response to reduced pressure changes as well as to provide maximum flow with minor pressure drop. Series LFN223FS has the same options as the LFN223F, except it is furnished with a strainer. All parts are quickly and easily serviceable without removing the valve from the line.

#### **Features**

- Enlarged diaphragm, spring cage and seat orifice for super capacity performance
- Iron body construction
- Stainless steel piston
- Series LFN223FS furnished with separate strainer
- Sealed spring cage on all models for accessible outdoor or pit installations

#### Models

**LFN223F** Flanged inlet x Flanged outlet

**LFN223FS** Flanged inlet x Flanged outlet with strainer

For 1/2" - 21/2" threaded connections, refer to literature ES-223. For 21/2" - 3" bronze threaded valves, refer to literature ES-N223B.

## **Specifications**

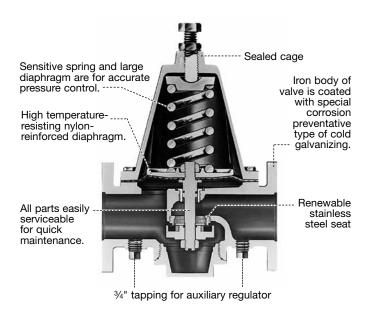
A Water Pressure Reducing Valve shall be installed on the water service pipe near its entrance to the building where supply main pressure exceeds 60psi (413 kPa) to reduce it to 50psi (345 kPa) or lower. Valve shall be a Watts Series LFN223F or LFN223FS (with strainer).

\*The wetted surface of this product contacted by consumable water contains less than 0.25% of lead by weight.

\*\*A water saving test program concluded that reducing the supply pressure from 80-50psi (551-345 kPa) resulted in a water savings of 30%.



Series LFN223F



#### NOTICE

Companion flange size connections are 125 lbs. WSP.

#### NOTICE

The information contained herein is not intended to replace the full product installation and safety information available or the experience of a trained product installer. You are required to thoroughly read all installation instructions and product safety information before beginning the installation of this product.

#### NOTICE

Inquire with governing authorities for local installation requirements



## Materials

Body: Iron coated with corrosion-resistant cold galvanizing

Seat: Replaceable stainless steel

Diaphragm: Reinforced Buna-N

Disc: EPDM

Piston: Stainless steel

# Pressure - Temperature

Temperature Range: 33°F – 160°F (0.5°C – 71°C) Maximum Working Pressure: 175psi (12.1 bar)

Adjustable Reduced Pressure Range: 25 – 75psi (172 – 517 kPa)

Standard Reduced Pressure Setting: 50psi (345 kPa)

## **Standards**



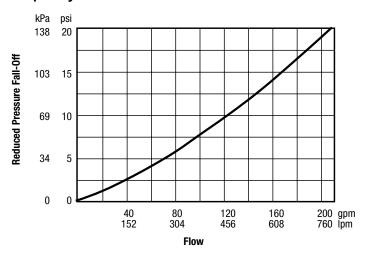


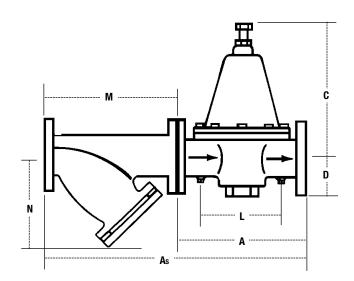
3" are listed to ASSE 1003 through IAPMO (UPC).

# **Options**

S Strainer (See ES-77F-DI-125 for details)

# Capacity





# Dimensions - Weights

MODEL	SIZE	DIMENSIONS													WEIGHT		
		Α		Α	AS C		D		L		M		N				
	in.	in.	mm	in.	mm	in.	mm	in.	mm	in.	mm	in.	mm	in.	mm	lbs.	kgs
LFN223F	3	12½	318	_	_	141/2	368	3¾	95	71/2	191	_	_	_	_	86	39
LFN223FS	3	121/2	318	225/8	575	141/2	368	33/4	95	71/2	191	101//8	257	7	178	120	54



USA: T: (978) 689-6066 • F: (978) 975-8350 • Watts.com Canada: T: (905) 332-4090 • F: (905) 332-7068 • Watts.ca Latin America: T: (52) 81-1001-8600 • Watts.com

ES-LFN223F 1921 © 2019 Watts