

A. u. K. Müller

Solenoid valves Control valves Special valves and systems

A.u.K. Müller GmbH & Co. KG Dresdener Str. 162 D-40595 Düsseldorf/Germany

Tel.: +49(0)211-7391-0 Fax: +49(0)211-7391-281

e-mail: info@akmueller.de Internet: www.akmueller.de

Characteristics

- Servo-controlled
- Normally closed (NC)
- Solenoid replaceable while medium circuit remains untouched, solenoid rotatable 4x90°
- Suitable for hot water up to 90 °C
- Similar performance for alternating or direct current
- Long term performance capability
- Optimized water hammer characteristic by low noise emission according to EN 60730
- High operating safety by the use of high quality materials and 100% final testing of the products

Series 1.013.126



Description

2/2-way solenoid valve of nominal diameter DN 13 for use with cold and heated potable water and physically and chemically similar media. The valve is servo-controlled and normally closed (NC).

Valves of this design are single chamber straight valves and can be manufactured with various connections.

Coil systems for common voltage and frequency ranges are available.

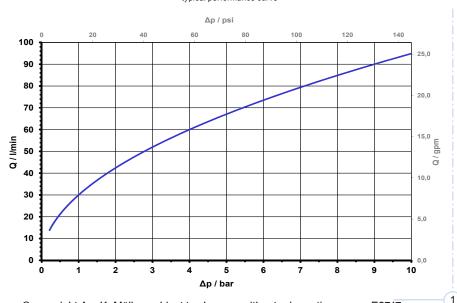
Electrical operating safety is achieved by insulation class F and can be supported by an integrated protective circuit.

By using high quality insulation materials, continuous duty (100 % ED) at higher medium temperatures is possible. The glass fibre reinforced polyamide valve body persists hot water. Protection against corrosion of inner parts exposed to the medium is achieved by using stainless steel.

Applications

- steam appliances
- dental appliances
- hot / cold drink dispensers
- industrial appliances
- air conditioning
- agricultural implements
- pollution equipment
- temperature equalisers
- dish washers
- ice machines
- washing machines
- water treatment

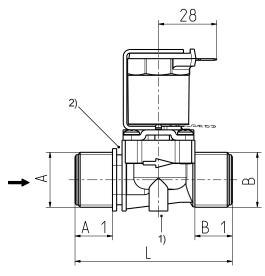
typical performance curve

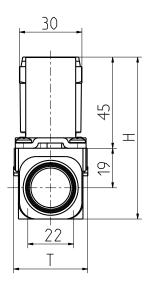




A. u. K. Müller

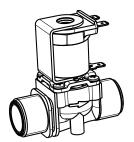
Series 1.013.126





- 1) Fixing possibility for self tapping screw Ø 4,2
- 2) Fixing groove

Materials							
Valve body	PA 66 glass fibre reinforced PPE on request PEI on request (T-medium max. 30 °C)						
Plunger guide	stainless steel						
Plunger and spring	stainless steel						
Membrane and sealings	EPDM NBR (on request) VMQ (on request)						
Coil coating	PBT,PET or epoxy resin						
Filter	stainless steel (in inlet) POM on demand (Tm:65°C;90°C/1h)						





When using deionized water and/or acidic media (pH < 5,5) we recommend and offer as an option a surface protection of metal parts in contact with media.

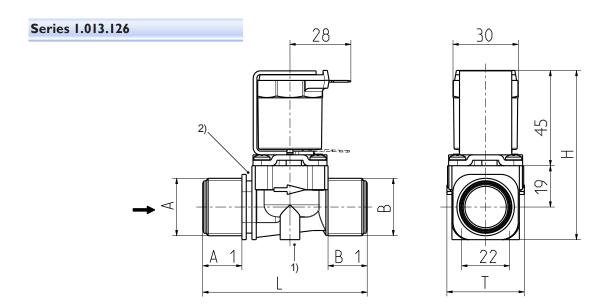
Options



Тес	hnical	Data	a.		
Туре	solenoid val	ve			
Construction	2/2-way single chamber straight valve, servo-controlled				
Function	NC (normall	y closed	i)		
Fitting position	any, preferal	bly with	coil upwardly		
Media	cold and heated potable water and physically and chemically similar media				
T-Medium	90	°C max	(.		
T-Ambient	70 (60	°C max. USA and coils MS.024, MS.025)			
DN	13	mm			
p-Operating	0,2 - 10	bar			
Cv-value	30	l/min			
Flow regulator	on request				
Pressure surge	according to EN 60730				
Coil type	MS.006, MS	6.024, M	IS.025		
Nominal voltages	220 - 240 110 110 - 127 24 12 24 12	V AC V AC V AC V AC V AC V DC V DC	50-60 Hz 50 Hz 60 Hz 50/60 Hz 50/60 Hz		
	other voltage	es on request			
Voltage tolerance	+10% -15%				
Duty cycle	100%				
Nominal power	8,5 W	13 VA (AC only)			
Protection Type	IP 00 up to I	P 68			
Coil connections	flat tabs 6,3 x 0,8 mm plug socket according to EN 175301-803 (IP65), several cable connections (IP67, IP68)				
Insulation class	F	according to EN 60730			
Protection class	l	according to EN 60730 (for incorporation in class I)			

MS.006 (IP00)	
MS.024 (IP65)	
MS.025 (IP67, IP68)	





- 1) Fixing possibility for self tapping screw Ø 4,2 2) Fixing groove

Options							
Material	Inlet		Outlet		Length	Height	Depth
	ØA	A1	ØB	B1	L	Н	Т
PA 66	G 1/2	15,0	G 1/2	15,0	70,0	79,0	36,0
PA 66	G 3/4	18,0	21,0 nozzle	25,5	85,0	79,0	36,0
PA 66	G 3/4	18,0	G 3/4	18,0	76,0	79,0	36,0
PA 66	G 3/4	14,5	G 3/4	14,5	69,0	79,0	36,0
PA 66	G 3/4	18,0	22,6 nozzle	12,0	70,0	79,0	36,0
PA 66	G 3/4 no fixing clip possible	10,0	G 3/4	10,0	55,0	79,0	36,0
PPE	G 3/4	18,0	21,0 nozzle	25,5	85,0	79,0	36,0
PA 66	18,0 Nozzle (JG-Connector)	30,0	G 3/4	18,0	90,0	79,0	36,0
PA 66	G 3/4	18,0	18,0 nozzle (JG-Connector)	30,0	90,0	79,0	36,0
PA 66	G 3/4 G 1/2x16 female	18,0 16,0	G 3/4 G 1/2x16 female	18,0 16,0	76,0	79,0	36,0
PPE	.75 - 11.5 NH	18.0	21.0 nozzle	25.5	85.0	79.0	36.0

3