Servo-controlled solenoid valve NC, DN 13

Series 01.013.215



Description

2/2-way solenoid valve of nominal diameter DN 13 for use with cold and heated potable water and physically and chemically similar media. The valve is servo-controlled and normally closed (NC).

Valves of this design are double chamber valves with the inlet ninety degrees to the outlet

Coil systems for common voltage and frequency ranges are available.

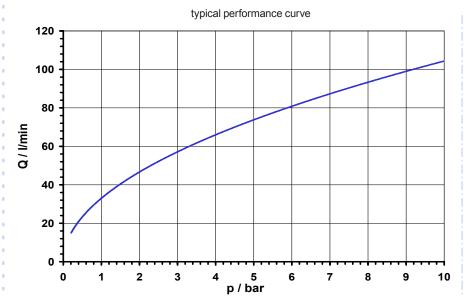
Electrical operating safety is achieved by insulation class F and can be supported by an integrated protective circuit.

By using high quality insulation materials, continuous duty (100 % ED) at higher medium temperatures is possible. The glass fibre reinforced polyamide valve body persists hot water. Protection against corrosion of inner parts exposed to the medium is achieved by using stainless steel.

Applications

- steam appliances
- dental applianceshot / cold drink dispensers
- industrial appliances
- air conditioning
- agricultural implements
- pollution equipment
 - temperature equalisers
- dish washers

- ice machines
- washing machines
 - water treatment



A.u.K. Müller

Solenoid valves Control valves Special valves and systems

A.u.K. Müller GmbH & Co. KG Dresdener Str. 162 D-40595 Düsseldorf/Germany

Tel.: +49(0)211-7391-0 Fax: +49(0)211-7391-281

e-mail: info@akmueller.de Internet: www.akmueller.de

Characteristics

- servo-controlled
- normally closed (NC)
- solenoid replaceable while medium circuit
- remains untouched, solenoid rotatable 4x90° suitable for hot water up to 90 °C
- similar performance for alternating or direct current
- long term performance capability
- optimized water hammer characteristic by low noise emission according to EN 60730
- high operating safety by the use of high quality materials and 100% final testing of the products

E2917

1

Servo-controlled solenoid valve NC, DN 13



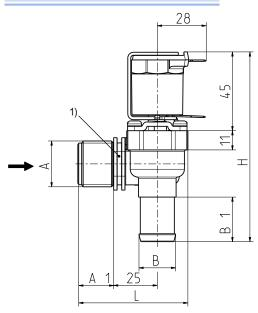
.

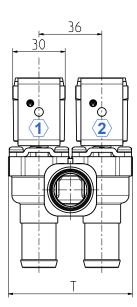
.

0

A.u.K. Müller

Series 01.013.215





Options								
Material	Inlet		Outlet		Length	Height	Depth	
	ØA	A1	ØB	B1	L	Н	Т	
PA 66	G 3/4	20,0	2 x 21,5 nozzle	25,5	63,0	109,0	71,0	

	- L ¹		4.5		
lee	chnica	Da	ta		
Туре	solenoid v	alve			
Construction	2/2-way 2 chamber valve, inlet ninety degree to outlet, servo-controlled				
Function	NC (normally closed)				
Fitting position	any, preferably with coil upwardly				
Media	cold and heated potable water an physically and chemically similar media				
T-Medium	90	°C max.			
T-Ambient	70 (60	°C max. °C max. USA and coils MS.024, MS.025)			
DN	13	mm	mm		
p-Operating	0,2 - 10	bar			
Cv-value	33	l/min			
Flow regulator	on request				
Pressure surge	according to EN 60730				
Coil type	MS.006, MS.024, MS.025				
Nominal voltages	220 - 240 110 110 - 127 24 12 24 12	V AC V AC V AC V AC V AC V AC V DC V DC	50-60 Hz 50 Hz 60 Hz 50/60 Hz 50/60 Hz		
	other voltages on request		request		
Voltage tolerance	+10% -15%				
Duty cycle	100%				
Nominal power	8,5 W	13 VA (AC only)			
Protection Type	IP 00 up to IP 68				
Coil connections	flat tabs 6,3 x 0,8 mm plug socket according to EN 175301-803 (IP65), several cable connections (IP67, IP68)				
Insulation class	F	according to EN 60730			
Protection class	I	according to EN 60730 (for incorporation in class I)			



Value hedu

1) Fixing groove (1), (2) valve chamber

Valve body	PA 66 glass fibre reinforced PPE on request				
Plunger guide	stainless steel				
Plunger and spring	stainless steel				
Membrane and sealings	EPDM NBR (on request) VMQ (on request)				
Coil coating	PBT,PET or epoxy resin				
Filter	POM (in inlet) stainless steel on request				

Materials