## Servo-controlled solenoid valve NC, DN 10

#### Series 01.010.225



**Applications** 

Hot / cold drink dispensers Industrial appliances Air conditioning

Agricultural implements Pollution equipment

Temperature equalisers

Dish washers

Ice machines

Washing machines

Water treatment

### Description

2/2-way solenoid valve of nominal diameter DN 10 for use with cold and heated potable water and physically and chemically similar media. The valve is servo-controlled and normally closed (NC).

Valves of this design are double-chamber straight valves and can be manufactured with various connections.

Coil systems for common voltage and frequency ranges are available.

Electrical operating safety is achieved by insulation class F and can be supported by an integrated protective circuit.

By using high quality insulation materials, continuous duty (100 % ED) at higher medium temperatures is possible. The glass fibre reinforced polyamide valve body persists hot water. Protection against corrosion of inner parts exposed to the medium is achieved by using stainless steel.

## A. u. K. Müller

Solenoid valves Control valves Special valves and systems

A.u.K. Müller GmbH & Co. KG Dresdener Str. 162 D-40595 Düsseldorf/Germany

Tel.: +49(0)211-7391-0 +49(0)211-7391-281 Fax:

e-mail: info@akmueller.de Internet: www.akmueller.de

### Characteristics

- Servo-controlled
- Normally closed (NC)
- Solenoid replaceable while medium circuit remains untouched, solenoid rotatable 4x90°
- Suitable for hot water up to 90 °C
- Similar performance for alternating or direct
- Long term performance capability
- Optimized water hammer characteristic by low noise emission according to EN 60730
- High operating safety by the use of high quality materials and 100% final testing of the products

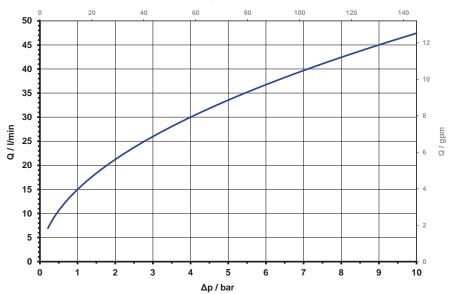
# Possible approvals

Approved versions available on request:

- KTW/W270
- **SVGW**
- **WRAS**
- NSF 169
- VDE
- UL
- **CSA**
- Others on request

typical performance curve

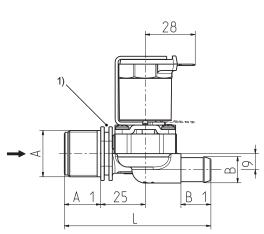


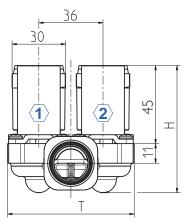




## A. u. K. Müller

## Series 01.010.225





1) Fixing groove (1), (2) valve chamber

Materials				
Valve body	PA 66 glass fibre reinforced PPE on request PEI on request (T-medium max. 30 °C)			
Plunger guide	stainless steel			
Plunger and spring	stainless steel			
Membrane and sealings	EPDM NBR (on request) VMQ (on request)			
Coil coating	PBT,PET or epoxy resin			
Filter (Inlet)	stainless steel POM on request (Tm:65°C;90°C/1 h)			



Options							
Material	Inlet		Outlet		Length	Height	Depth
	ØA	A1	ØB	B1	L	Н	Т
PA 66	G 3/4	20,0	2x 14,5 nozzle	17,0	82,0	73,0	71,0
PA 66	G 3/4	20,0	2x 12,0 nozzle	17,0	82,0	73,0	71,0
PA 66	.75-11,5 NH	20,0	2x 14,5 nozzle	17,0	82,0	73,0	71,0
PPE	.75-11,5 NH	20,0	2x 14,5 nozzle	17,0	82,0	73,0	71,0
PPE	G 3/4	20,0	2x 14,5 nozzle	17,0	82,0	73,0	71,0
PA 66	.75-11,5 NH	20,0	2x 12,0 nozzle	17,0	82,0	73,0	71,0
PA 66	G 3/4	20,0	2x G 1/8 x 12 female	17,0	65,0	73,0	71,0
PA 66	G 3/4	20,0	2x G 1/4 x 12	17,0	82,0	73,0	71,0
PA 66	G 3/4	20,0	1x G 1/4 x 12 (2) 1x 14,5 nozzle (1)	17,0 17,0	82,0	73,0	71,0

Ted	chnical	Data	1		
Туре	solenoid valve				
Construction	2/2-way 2 chamber straight valve, servo-controlled				
Function	NC (normally closed)				
Fitting position	any, preferably with coil upwardly				
Media	cold and heated potable water and physically and chemically similar media				
T-Medium	90	°C max.			
T-Ambient	70 (60	°C max. °C max. USA and coils MS.024, MS.025)			
DN	10	mm			
p-Operating	0,2 - 10	bar			
Cv-value	15	l/min			
Flow regulator	on request				
Pressure surge	according to EN 60730				
Coil type	MS.006, MS.024, MS.025				
Nominal voltages	220 - 240 110 110 - 127 24 12 24 12	V AC V AC V AC V AC V AC V DC V DC	50-60 Hz 50 Hz 60 Hz 50/60 Hz 50/60 Hz		
	other voltage	other voltages on request			
Voltage tolerance	+10% -15%				
Duty cycle	100%				
Nominal power	8,5 W	13 VA (AC only)			
Protection Type	IP 00 up to IP 68				
Coil connections	flat tabs 6,3 x 0,8 mm plug socket according to EN 175301-803 (IP65), several cable connections (IP67, IP68)				
Insulation class	F	according to EN 60730			
Protection class	I	according to EN 60730 (for incorporation in class I)			

MS.006 (IP00)	P.
MS.024 (IP65)	
MS.025 (IP67, IP68)	