

NON-INCENDIVE - NEC

Discrete position control and precision non-contact position feedback with digital communication via HART® protocol in a simple integrated package. With options for linear or rotary control valves and remote PST/ESD initiation



TECHNICAL DATA

Agency approvals

Enclosure standards (ANSI/NEMA 250)

All enclosures

Enclosures

D430/D431

D450/D451

Falcon solenoid valves

 C_v

. Materials Type 4X

Engineered resin Stainless steel

Choice of 1.4 and 4.3

Brass, aluminum and stainless steel

FEATURES

- Microprocessor based technology allows digital communication via HART® protocol.
- Remote and local partial stroke test (PST) and emergency shut down (ESD) initiated remotely via HART® signal for safety system applications.
- Optional external button to initiate partial stroke test.
- Valve position measurement via a non-contact magnetic pick-up eliminates mechanical drive arms or linkages increasing reliability in high cycle applications or where vibration is present.
- Highly visible position indicator.
- Available with low power Falcon solenoid valve
- Solenoid coils integrated within enclosure.
- Choice of factory pre-wired 3 and 4-way Falcon solenoid valves.
- \bullet Solenoid valves with a choice of C_{ν} ratings and coil voltage.
- Models D430 and D431 feature corrosionresistant resin enclosure.
- Models D450 and D451 feature heavy duty stainless steel enclosure.

GENERAL APPLICATION

Digital EPIC position transmitters are ideal for applications with sophisticated process patterns and those that require partial stroke testing (PST) or remote emergency shut down (ESD) initiation.

NON-INCENDIVE - NEC

TECHNICAL SPECIFICATIONS

Conduit entries	3/4" NPT
Output	4 - 20 mA proportional to valve position
Terminal voltage required	10 to 30 V
Linearity*	± 1.0% F.S.
Span adjustment	60° to 120°
Zero adjustment	30% of calibration span
Resolution	< 0.05% F.S.
Hysteresis	Negligible
Standard operating temperature range**	-40°F to +185°F
Temperature effect	< 0.01% F.S./°C
Humidity	10% to 90% non-condensing
Voltage effect	< 0.2% F.S. from 10 V DC to 30 V DC
Reverse polarity	Protected
Mounting attitude	Any position
Startup stabilization	0.5 seconds
Output update rate	25
Output apadie rate	25 ms

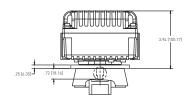
NOTES

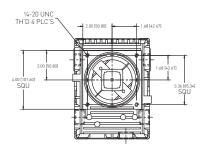
- * Linearity is applicable for stroke 2" and under for linear application.
- ** Engineered resin enclosures -10°F to +185°F for hazardous area use.

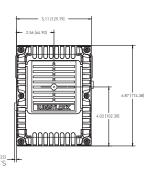
 Standard Falcon valve operating temperature range -4°F to +185°F, with optional -40°F to +185°F.

NON-INCENDIVE - NEC

DIMENSIONS MODEL D430 (NO SOLENOID)

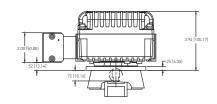


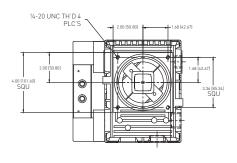


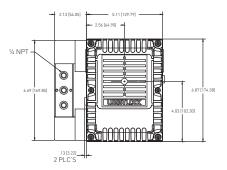


Dimension in inches, metric dimension (mm) in parentheses.

DIMENSIONS MODEL D430 (DUAL COIL OPTION)







Dimension in inches, metric dimension (mm) in parentheses.

Solenoid valve dimensions are indicative only and are dependent on solenoid valve selected.

TECHNICAL SPECIFICATIONS

Materials of construction

Enclosure	Engineered polyamide resin	
Hardware	Stainless steel	
Beacon visual indicator	Co-polyester	

Please consult your sales office for any other requirements.



NOTES

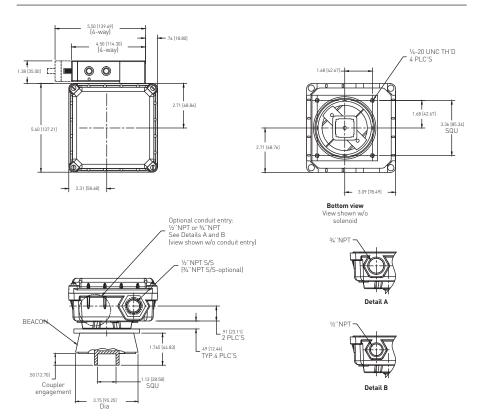
Conduit entries

Digital EPIC position and control transmitters are available with a choice of conduit entries. Please see the selection guide for standard entries.

Solenoid valves

NON-INCENDIVE - NEC

DIMENSIONS MODEL D431





Dimension in inches, metric dimension (mm) in parentheses.

Solenoid valve dimensions are indicative only and are dependent on solenoid valve selected.

TECHNICAL SPECIFICATIONS

Materials of construction

Enclosure	Engineered polyamide resin
Hardware	Stainless steel
Beacon visual indicator	Co-polyester

Please consult your sales office for any other requirements.

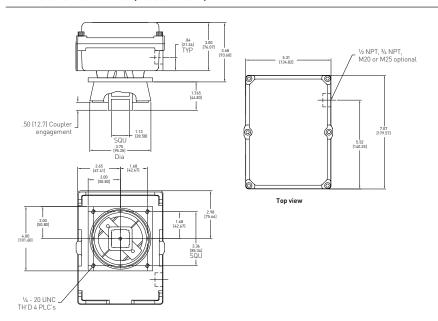
NOTES

Conduit entries

Digital EPIC position and control transmitters are available with a choice of conduit entries. Please see the selection guide for standard entries.

Solenoid valves

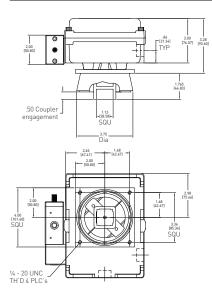
DIMENSIONS MODEL D450 (NO SOLENOID)

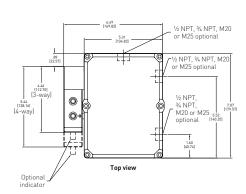




Dimensions in inches, metric dimension (mm) in parentheses.

DIMENSIONS MODEL D450





Dimension in inches, metric dimension (mm) in parentheses.

 $Solenoid\ valve\ dimensions\ are\ indicative\ only\ and\ are\ dependent\ on\ solenoid\ valve\ selected.$

TECHNICAL SPECIFICATIONS

Materials of construction

Enclosure	Stainless steel with electropolished finish	
Hardware	Stainless steel	
Beacon visual indicator	Co-polyester	

Please consult your sales office for any other requirements.

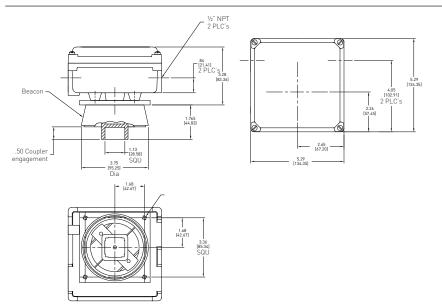
NOTES

Conduit entries

Digital EPIC position and control transmitters are available with a choice of conduit entries. Please see the selection guide for standard entries.

Solenoid valves

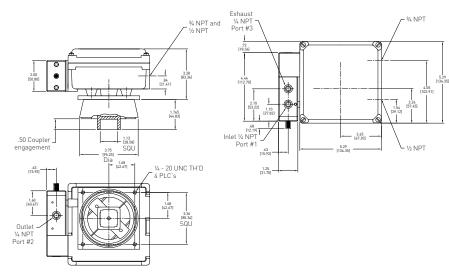
DIMENSIONS MODEL D451 (NO SOLENOID)





Dimensions in inches, metric dimension (mm) in parentheses.

DIMENSIONS MODEL D451



Dimension in inches, metric dimension (mm) in parentheses.

Solenoid valve dimensions are indicative only and are dependent on solenoid valve selected.

TECHNICAL SPECIFICATIONS

Materials of construction

	Enclosure	Stainless steel with electropolished finish
	Hardware	Stainless steel
	Beacon visual indicator	Co-polyester

Please consult your sales office for any other requirements.

NOTES

Conduit entries

Digital EPIC position and control transmitters are available with a choice of conduit entries. Please see the selection guide for standard entries.

Solenoid valves

SELECTION GUIDE

Base model D430 Engineered resin enclosure for dual coil Engineered resin enclosure D450 Stainless steel enclosure for dual coil D451 Stainless steel enclosure Application type LV Linear transmitter*** LR Linear transmitter with remote mount option*** RO Rotary transmitter Rotary transmitter with remote mount option ESD/PST/PIN connector None w/ 3/4 NPT PST function micro (EURO) w/ 1/2 NPT ESD function w/ ¾ NPT PST function w/ ¾ NPT Mini w/ ½ NPT ESD function w/mini ½ NPT PST function w/mini ½ NPT 6 7 2 Micro (EURO) w/ 1/2 NPT ESD function micro (EURO) w/ 1/2 NPT Coil voltage None 7.2 V DC Falcon V valve body 2V7 1.4 C_v, 4-way, brass 3V7 1.4 C_v, 4-way, aluminum 5V7 1.4 C_v, 4-way, 316 SS 3V8 4.3 C_v, 4-way, aluminum 3VY 1.4 C_v, dual coil, aluminum* 3VZ 4.3 C_v, dual coil, aluminum* 2V3 1.4 C_v, 3-way, brass 1.4 C_v, 3-way, alaminum 1.4 C_v, 3-way, 316 SS 4.3 C_v, 3-way, aluminum** 1.4 C_v, dual coil, brass* 1.4 C_v, dual coil, 316 SS* 3V3 3V4 2VY Valve options None Momentary over-ride Ω М Locking over-ride Manual reset Manual reset with latch Ε External pilot = Model number **F431R01D3V30** F431 RΩ D 3V3 Ω

- * Dual coil valve body options only available with base Models D430 and D450
- ** 3V4 valves are 3V8 with ports 2 and 3 plugged at the factory for 3-way functionality.
- ** Valve stroke and fail position must be specified at time of quotation for LV and LR options.

NOTES

Specifying your control transmitter

Specifying a control transmitter is a complex process as there are many variables which affect each individual application. To ensure that you receive the best possible combination for your control and monitoring requirement, please contact your local sales office for advice and quidance from one of our experts.

Hazardous area classification

Please see our data sheet for further information on the global standards affecting the specification and installation of equipment in hazardous areas.



 $\textbf{Westlock}. \ \textbf{We reserve the right to change designs and specifications without notice}.$