Victaulic® FireLock™ Series FL-QR/CNV Standard Coverage, Quick Response Conventional Sprinklers, K5.6 (8.1), K8.0 (11.5)









1.0 PRODUCT DESCRIPTION

QUICK RESPONSE CONVENTIONAL SPRINKLERS					
SIN	V2754	V2726	V8125		
ORIENTATION	Conventional	Conventional	Conventional		
K-FACTOR ¹	5.6 lmp./8.1 S.I.	5.6 lmp./8.1 S.I.	8.0 lmp./11.5 S.I.		
CONNECTION	1/2" NPT/15mm BSPT	½" NPT/15mm BSPT	3/4" NPT/ 20mm BSPT		
MAX WORKING PRESSURE	300 psi (2100 kPa)	175 psi (1200 kPa)	175 psi (1200 kPa)		
GLOBE RE-DESIGNATION	_	_	GL8125		
GLOBE EQUIVALENT	_	GL5624	_		

AVAILABLE GUARDS				
SPRINKLER	V2754	V2726		
CONVENTIONAL				

AVAILABLE WRENCHES					
SPRINKLER	V27 Open End	V11 Open End			
V2754 AND V2726					
V8125					

Factory Hydrostatic Test: 100% @ 500 psi/3447 kPa/34 bar

Min. Operating Pressure: UL: 7psi/48 kPa/.5 bar

VdS: 5psi/35 kPa/.35 bar

Temperature Rating: See tables in section 2.0

¹ For K-Factor when pressure is measured in bar, multiply S.I. units by 10.0.

ALWAYS REFER TO ANY NOTIFICATIONS AT THE END OF THIS DOCUMENT REGARDING PRODUCT INSTALLATION, MAINTENANCE OR SUPPORT.

2.0 CERTIFICATION/LISTINGS









	CONVENTIONAL APPROVALS/LISTINGS					
SIN	V2754	V2726	V8125			
Nominal K Factor Imperial	5.6 lmp.	5.6 lmp.	8.0 lmp.			
Nominal K Factor S.I. ²	8.1 S.I.	8.1 S.I.	11.5 S.I.			
Orientation	Conventional	Conventional	Conventional			
	APPROVED TEMPERATURE RATINGS F°/C°					
cULus	135°F/57°C 155°F/68°C 175°F/79°C 200°F/93°C 286°F/141°C	135°F/57°C 155°F/68°C 175°F/79°C 200°F/93°C 286°F/141°C	-			
LPCB	-	135°F/57°C 155°F/68°C 175°F/79°C 200°F/93°C 286°F/141°C 360°F/182°C	_			
CE	-	135°F/57°C 155°F/68°C 175°F/79°C 200°F/93°C 286°F/141°C	135°F/57°C 155°F/68°C 175°F/79°C 200°F/93°C 286°F/141°C			
VdS	-	135°F/57°C 155°F/68°C 175°F/79°C 200°F/93°C 286°F/141°C	_			

² For K-Factor when pressure is measured in Bar, multiply S.I. units by 10.

NOTES

- Listings and approval as of printing.
- Not to be used with recessed escutcheons.
- New York City Acceptance All UL Listed and/or FM Approved sprinklers acceptable to NYC per section 28-113 of the Administrative Code and the OTCR Rule.

3.0 SPECIFICATIONS - MATERIAL

Deflector: Bronze

Bulb Nominal Diameter: 3.0mm

Load Screw: Bronze **Pip Cap:** Bronze

Spring Seal: PTFE coated Beryllium nickel alloy

Frame: Brass

Lodgement Spring: Stainless steel **Installation Wrench:** Ductile iron

Sprinkler Frame Finishes:

• Plain brass

- Chrome plated
- White polyester painted⁴
- Flat black polyester painted4
- Custom polyester painted⁴
- VC-250⁴
- ⁴ UL Listed for corrosion resistance.

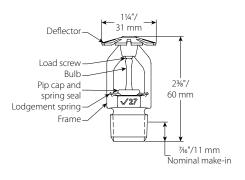
NOTE

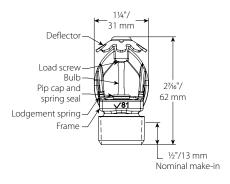
• For cabinets and other accessories refer to separate sheet.

41.04 16370 Rev A Updated 03/2021 © 2021 Victaulic Company. All rights reserved.



4.0 DIMENSIONS





V2754, V2726

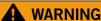
V8125

5.0 PERFORMANCE

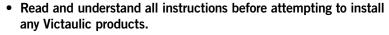
Sprinkler is to be installed and designed as per NFPA, FM Datasheets, or any local standards.

6.0 NOTIFICATIONS











- Always verify that the piping system has been completely depressurized and drained immediately prior to installation, removal, adjustment, or maintenance of any Victaulic products.
- · Wear safety glasses, hardhat, and foot protection.

Failure to follow these instructions could result in death or serious personal injury and property damage.

- These products shall be used only in fire protection systems that are designed and installed in accordance with current, applicable National Fire Protection Association (NFPA 13, 13D, 13R, etc.) standards, or equivalent standards, and in accordance with applicable building and fire codes. These standards and codes contain important information regarding protection of systems from freezing temperatures, corrosion, mechanical damage, etc.
- The installer shall understand the use of this product and why it was specified for the particular application.
- The installer shall understand common industry safety standards and potential consequences of improper product installation.
- It is the system designer's responsibility to verify suitability of materials for use with the intended fluid media within the piping system and external environment.
- The material specifier shall evaluate the effect of chemical composition, pH level, operating temperature, chloride level, oxygen level, and flow rate on materials to confirm system life will be acceptable for the intended service.

Failure to follow installation requirements and local and national codes and standards could compromise system integrity or cause system failure, resulting in death or serious personal injury and property damage.

3



<u>victaulic.com</u>

REFERENCE MATERIALS

Ratings: All glass bulbs are rated for temperatures from -67°F/-55°C.

1-40: Victaulic FireLock™ Automatic Sprinklers Installation and Maintenance Instructions

I-V9: Style V9 Victaulic FireLock™ IGS™ Installation-Ready™ Sprinkler Coupling Installation Instructions

User Responsibility for Product Selection and Suitability

Each user bears final responsibility for making a determination as to the suitability of Victaulic products for a particular end-use application, in accordance with industry standards and project specifications, as well as Victaulic performance, maintenance, safety, and warning instructions. Nothing in this or any other document, nor any verbal recommendation, advice, or opinion from any Victaulic employee, shall be deemed to alter, vary, supersede, or waive any provision of Victaulic Company's standard conditions of sale, installation guide, or this disclaimer.

Intellectual Property Rights

No statement contained herein concerning a possible or suggested use of any material, product, service, or design is intended, or should be constructed, to grant any license under any patent or other intellectual property right of Victaulic or any of its subsidiaries or affiliates covering such use or design, or as a recommendation for the use of such material, product, service, or design in the infringement of any patent or other intellectual property right. The terms "Patented" or "Patent Pending" refer to design or utility patents or patent applications for articles and/or methods of use in the United States and/or other countries. countries.

Note

This product shall be manufactured by Victaulic or to Victaulic specifications. All products to be installed in accordance with current Victaulic installation/assembly instructions Victaulic reserves the right to change product specifications, designs and standard equipment without notice and without incurring obligations.

Reference should always be made to the Victaulic installation handbook or installation instructions of the product you are installing. Handbooks are included with each shipment of Victaulic products, providing complete installation and assembly data, and are available in PDF format on our website at www.victaulic.com.

Warranty
Refer to the Warranty section of the current Price List or contact Victaulic for details.

Trademarks

Victaulic and all other Victaulic marks are the trademarks or registered trademarks of Victaulic Company, and/or its affiliated entities, in the U.S. and/or other countries.

41.04 16370 Rev A Updated 03/2021 © 2021 Victaulic Company. All rights reserved.

