NELES

Jamesbury[™] Value-Line[™] series 6FRF full-bore flanged by threaded-end ball valves (AAR no. E182105)

The 6FRF ball valve is a member of the Jamesbury™ *Value-Line* Series which offers the benefits of proven quality and design performance with exceptional economy not previously available in high-performance ball valves. Its full-bore configuration and high-pressure rating (1000 psi for 1" − 2" (DN 25 − 50), 800 psi for 3" (DN 80) make it an ideal choice for the majority of applications where tight shut-off is required.

FEATURES Tight Shut-off

 The Jamesbury proven self-relieving seat design incorporates a flexible lip that automatically compensates for fluctuations in pressure and temperature.

Design

- Body cap tack-welded to body for superior integrity.
- Body cap end is NPT threaded per ANSI B1.20.1 and body end is ANSI B16.5, Class 150 raised face flange.

High Flow Capacity

• Full-bore design for maximum flow.

Anti-Blow-Out Stem

• Internal entry stem provides positive stem retention.

Fire-Tite™ Design

 All Jamesbury tank car ball valves are available with Fire-Tite design. In the event of a fire with resultant destruction of the PTFE seats, a secondary metal seating surface provides for continuing effective shutoff of flow through the valve.



Excellent Corrosion Resistance

Available in all stainless steel construction.

SPECIFICATIONS Valve Body Ratings

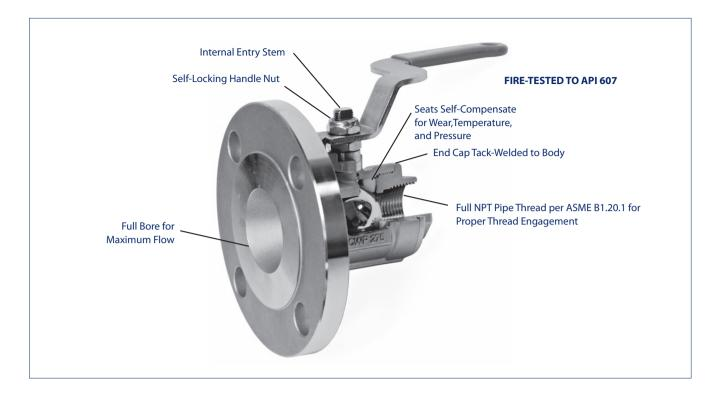
These are the maximum working pressure ratings of the valve body only. The seat ratings on page 2 determine the practical pressure limitation in actual service. Working pressure rating is 285 PSI at -20°F to +100°F (-29°C to +38°C) for carbon steel and 275 PSI -60°F to +100°F (-51°C to +38°C) for stainless steel body materials.

Flow Data

The table below provides flow coefficients for Series 6FRF valves. The C_v values represent the flow of water at +60°F (+17°C) through the valve in U.S. Gallons per minute at a pressure drop of 1 psi (bar).

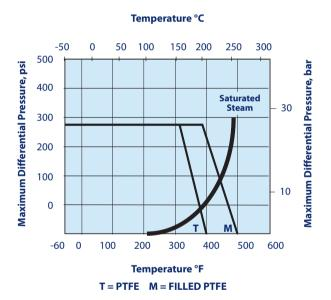
Valve		
Inches	DN	C _V
1	25	65
2	50	251
3	80	1160

R110-1EN - 11/2020



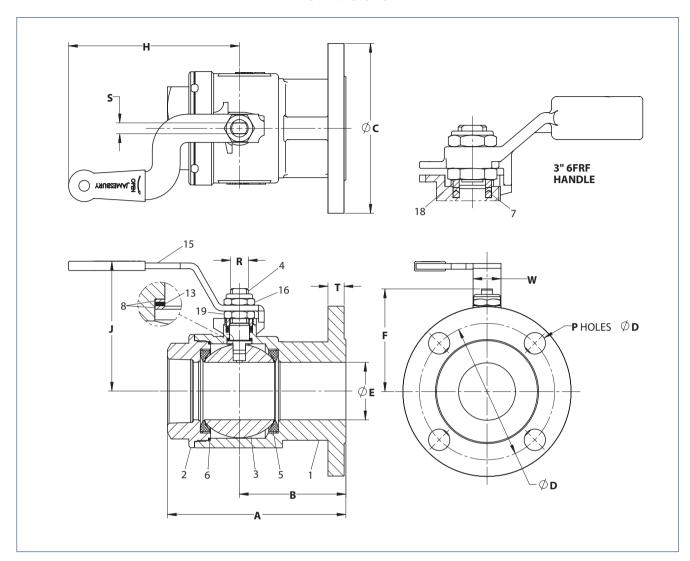
Valve Seat Ratings

These ratings, shown in the graph at right, are based on differential pressure with the valve ball in the fully closed position and refer to seats only. Valves in carbon steel are suitable for service to -20°F (-29°C); valves in stainless steel to -60°F (-51°C).



2 R110-1EN - 11/2020

DIMENSIONS



Valve						DI	MENSIO	NS - inch	ies						Approx.
Size inches	Α	В	øс	ØD	E	F	J	н	ØN	Р	R	S	т	w	Weight lb
1	4.09	2.15	5.91	4.75	1.00	2.63	3.25	6.00	0.75	4	0.50	0.31	0.56	0.88	7.0
2	6.26	3.74	5.91	4.75	2.00	3.56	4.52	6.00	0.75	4	0.63	0.37	0.56	0.98	13.5
3	8.27	4.59	7.48	6.00	3.00	5.68	6.54	5.98	0.75	4	1.00	0.67	0.69	1.05	35.0

Valve						D	IMENSI	ONS - mi	n						Approx.
Size DN	A	В	øс	ØD	E	F	J	н	ØN	Р	R	S	т	w	Weight kg
25	104	55	150	120.7	25	67	83	154	19	4	13	8	14.3	22	3.2
50	159	95	150	120.7	50	90	115	154	19	4	16	9	14.3	25	6.1
80	210	117	190	152.4	76	144	166	152	19	4	25	17	17.5	27	15.9

 \emptyset C = flange O.D. \emptyset D = bolt circle

 \emptyset N = bolt hole dia.

P = No. of holes

T = flange thickness

R110-1EN - 11/2020 3

BILL OF MATERIALS AND PARTS LIST

Part Number	Quantity	Part Name	Carbon Steel	316 Stainless Steel				
1	1	Body	A216-WCB - Carbon steel	A351-CF8M - Stainless steel				
2	1	Body Cap	A216-WCB - Carbon steel	A351-CF8M - Stainless steel				
3	1	Ball	316 Stainle	ess steel				
4	1	Stem	316 Stainle	ess steel				
5	2	Seal	PTFE/Fille	d PTFE				
6	1	Body Seal	Graph	nite				
7	2	Stem Seal	PTF	PTFE				
8	2	Stem Bearing	PTFE/Filled PTFE					
13	1	Secondary Stem Seal	Graphite					
15	1	Handle	Carbon steel	304 Stainless steel				
16	1	Self Locking Stem Nut	304 Stainless steel					
18	1	Compression Ring	304 Stainle	ess steel				
19	1	Packing Nut	304 Stainle	ess steel				

WARNING:

As the use of the valve is application specific, a number of factors should be taken into account when selecting a valve for a given application. Therefore, some of the situations in which the valves are used are outside the scope of this manual. If you have any questions concerning the use, application or compatibility of the valve with the intended service, contact Neles for more information.

HOW TO ORDER SERIES 6FRF BALL VALVES

To specify Series 6FRF ball valves, choose the appropriate code from each of the boxes shown at right.

EXAMPLE: The valve specified is a 2" Series 6FRF Full-bore flanged by-threaded ball valve constructed of carbon steel body, 316 stainless steel ball and stem, and PTFE seats and seal.

			5	2	
2" 6FRF 2236 TT	С	TT C	2236	6FRF	2"

Jeui.	
1	Size
1 X 2	1" (DN 25) Thread & 2" Flange
2	2" (DN 50) Thread & 2" Flange
3	3" (DN 80) Thread & 3" Flange
2	Series
6FRF	Series 6FRF Full-bore Ball Valve
3	Body / Trim Material
2236	Carbon Steel Body / 316 Stainless Steel Trim
3600	316 Stainless Steel Body / Trim

4	Seat / Seal Material				
TT	PTFE / PTFE*				
MT	Filled PTFE / PTFE*				
* With graphite secondary stem and body seal					
5	Model code				
С	Series 6FRF Model C				

Subject to change without prior notice. Neles, Jamesbury and Easyflow by Neles, and certain other trademarks, are either registered trademarks or trademarks of Neles Corporation or its subsidiaries or affiliates in the United States and/or in other countries. For more information www.neles.com/trademarks

Neles

Vanha Porvoontie 229, 01380 Vantaa, Finland. Tel. +358 10 417 5000.